MAYOR Jim Pappas

## CITY OF HUNTERS CREEK VILLAGE

CITY COUNCIL Stuart Marks Fidel Sapien Linda Knox Chip Cowell Jay Carlton



CITY ADMINISTRATOR Tom Fullen, MPA, CPM

Notice is hereby given of a regular meeting of the City Council of Hunters Creek Village, Texas, to be held on <u>Tuesday, July 23, 2024 at 6:00 p.m.</u> in the City Hall at #1 Hunters Creek Place, for the purpose of considering the following agenda items. Councilmember(s) may attend this meeting via videoconference as allowed by Texas Government Code, however, there will be a quorum present at City Hall.

Anyone wishing to address the city council during the meeting must notify the City Administrator, Tom Fullen, before the meeting begins by: 1) filling out a speaker request form at the meeting; 2) emailing him at <u>tfullen@cityofhunterscreek.com</u>; or 3) calling him at 713-465-2150.

- A. Call to order and the roll of elected and appointed officers will be taken.
- B. Pledge of Allegiance.
- C. <u>PUBLIC COMMENTS</u> At this time, any person with city-related business may speak to the Council. In compliance with the Texas Open Meetings Act, if a member of the public comments or inquires about a subject that is not specifically identified on the agenda, a member of council or a staff member may only respond by giving a statement of specific factual information or by reciting existing policy. The City Council may not deliberate or vote on the matter.
- D. <u>REPORTS</u>
  - 1. City Treasurer Monthly Report Pgs. 1-5
  - 2. Police Commissioner Monthly Report Pgs. 6-26
  - 3. Fire Commissioner Monthly Report Pgs. 27-33
  - 4. Building Official Monthly Report Pgs. 34-48
  - 5. City Engineer Monthly Report Pg. 49
  - 6. City Administrator Report
  - 7. Mayor and Council Reports and Comments
- E. <u>CONSENT AGENDA</u> The following items are considered routine by the City Council and will be enacted by one motion. There will not be a separate discussion on these items unless a Councilmember requests, in which event, the item will be removed from the general order of business and considered in its normal sequence on the agenda.
  - 1. Approval of the Minutes of the Regular Meeting on June 25, 2024. Pgs. 50-55

- 2. Approval of the Minutes of the Budget Workshop on June 25, 2024. Pgs. 56-57
- 3. Approval of the Cash Disbursement Journal for June 2024. Pgs.58-60

## F. <u>REGULAR AGENDA</u>

- 1. Discussion and possible action to accept a proposal from Cameron Builders to repair cupola in City Hall damaged during Hurricane Beryl. Pgs.61-71
- Discussion and possible action to approve an extension for New Residence Permit 202100314 at 2 Bridlewood Ct. <u>Pgs. 72-73</u>
- 3. Discussion and possible action to approve an extension for New Residence Permit 202200815 at 1107 River Glyn Dr. Pgs. 74-75
- 4. Discussion and possible action to call a public hearing, to be held on August 27, 2024, on the City's proposed 2025 fiscal year budget. Pg. 76
- 5. Discussion and possible action to call a public hearing, to be held on September 24, 2024, on the City's proposed 2024 Tax Rate. Pg. 77
- 6. Discussion and possible action to direct Planning and Zoning Commission to review and make recommendations on a request to amend the zoning rules for solar energy devices. Pg. 78-80

G. <u>EXECUTIVE SESSION</u> It is anticipated that all, or a portion of the discussion of the following items, if any, will be conducted in closed executive session under authority of the Texas Open Meetings Act. However, no action will be taken on these items until the City Council reconvenes in open session.

H. <u>RECONVENE</u> into Open Session and consider action, if any, on items discussed in Executive Session.

## I. <u>ADJOURNMENT</u>

The City Council may convene a public meeting and then recess into closed executive session, to discuss any of the items listed on this agenda, if necessary, and if authorized under chapter 551 of the Texas Government Code. Situations in which a closed executive session may be authorized by law include, without limitation; (1) consulting with the Council's attorney to seek or receive legal advice concerning pending or contemplated litigation, a settlement offer, or any other matter in which the ethical duty of the attorney to the Council clearly conflicts with the general requirement that all meetings be open, § 551.071; (2) discussing the purchase, exchange, lease, or value of real property, § 551.072; (3) discussing a prospective gift or donation, § 551.073; (4) discussing certain personnel matters, §551.074; and (5) discussing security personnel or devices, § 551.076.

## **CERTIFICATION**

I, the undersigned authority, does hereby certify that this Notice of a Meeting was posted on the bulletin board at City Hall, #1 Hunters Creek Place, a place convenient and readily accessible to the general public at all times, and said Notice was posted on the following date and time: July 19, 2024 at 3:00 p.m. and remained so posted continuously for at least 72 hours before said meeting was convened.

Tom Fullen, City Administrator Acting City Secretary

The City Hall is wheelchair accessible and accessible parking spaces are available. Persons with disabilities who plan to attend this meeting and who may need auxiliary aids or services such as interpreters for persons who are deaf or hearing impaired, readers, or large print, are requested to contact the City Secretary's Office at 713.465.2150, by fax at 713.465.8357, or by email at <u>tfullen@cityofhunterscreek.com</u>. Requests should be made at least 48 hours prior to the meeting. This agenda is posted on the city's web site at <u>http://cityofhunterscreek.com</u>.

## City of Hunters Creek Village Monthly Tax Office Report June 30, 2024

## Prepared by: Elizabeth Ruiz, Tax Assessor/Collector

## A. Current Taxable Value \$ 3,421,772,151

## B. Summary Status of Tax Levy and Current Receivable Balance:

	 Current 2023 Tax Year	2	Delinquent 022 & Prior Tax Years	 Total
Original Levy 0.205164 Carryover Balance Adjustments Adjusted Levy	\$ 6,846,627.30 - 173,617.22 7,020,244.52	\$	- 175,635.55 <u>(8,372.74)</u> 167,262.81	\$ 6,846,627.30 175,635.55 <u>165,244.48</u> 7,187,507.33
Less Collections Y-T-D Receivable Balance	\$ 6,879,027.53 141,216.99	\$	(6,215.84) 173,478.65	\$ 6,872,811.69 314,695.64

## C. COLLECTION RECAP:

Current Month:	Current 2023 Tax Year	Delinquent 2022 & Prior Tax Years	Total
Base Tax Penalty & Interest Attorney Fees Other Fees Total Collections	\$ 3,132.67 390.93 - - \$ 3,523.60	\$ (19.41) - - - \$ (19.41)	\$ 3,113.26 390.93 - - \$ 3,504.19
Year-To-Date:	Current 2023 Tax Year	Delinquent 2022 & Prior Tax Years	Total
Base Tax: Penalty & Interest Attorney Fees Other Fees Total Collections	\$ 6,879,027.53 26,353.62 - 3,193.52 \$ 6,908,574.67	\$ (6,215.84) 1,014.93 614.67 - \$ (4,586.24)	\$ 6,872,811.69 27,368.55 614.67 <u>3,193.52</u> \$ 6,903,988.43
Percent of Adjusted Levy	98.41%		98.34%

City of Hunters Creek Village, TX

## -

## **Budget Report**

## Account Summary

For Fiscal: 2024 Period Ending: 06/30/2024

		Original	Comment	Devied	Final	Variance	Deveent
		Original Total Budget	Current Total Budget	Period Activity	Fiscal Activity	Favorable (Unfavorable)	Percent Remaining
Fund: 100 - GENERAL GOVER	NMENT (01)	_	-	-	-		-
Revenue							
100-00-41000	CURRENT AD VALOREM TAXES	7,060,801.00	7,060,801.00	0.00	6,847,545.04	-213,255.96	3.02 %
100-00-41005	PREVIOUS AD VALOREM TAXES	15,000.00	15,000.00	0.00	-3,585.59	-18,585.59	123.90 %
<u>100-00-41010</u>	FRANCHISE TAXES	400,000.00	400,000.00	0.00	157,789.41	-242,210.59	60.55 %
<u>100-00-41015</u>	SALES TAXES	650,000.00	650,000.00	0.00	315,094.83	-334,905.17	51.52 %
<u>100-00-41020</u>	MIXED DRINK TAX	20,000.00	20,000.00	0.00	10,850.56	-9,149.44	45.75 %
<u>100-00-41040</u>	PENALTIES/INTEREST	15,000.00	15,000.00	0.00	28,197.43	13,197.43	187.98 %
100-00-42035	BUILDING PERMITS	325,000.00	325,000.00	30,362.94	166,440.20	-158,559.80	48.79 %
100-00-42044	CREDIT CARD PROCESSING FEE	2,000.00	2,000.00	94.50	1,887.48	-112.52	5.63 %
<u>100-00-43056</u>	EMS	50,000.00	50,000.00	0.00	14,574.70	-35,425.30	70.85 %
100-00-43057	CHILD SAFETY FEES	4,000.00	4,000.00	0.00	1,649.61	-2,350.39	58.76 %
<u>100-00-43070</u>	METRO RECEIPTS	325,000.00	325,000.00	0.00	142,387.27	-182,612.73	56.19 %
100-00-44025	TRAFFIC FINES	150,000.00	150,000.00	19,796.51	134,116.10	-15,883.90	10.59 %
100-00-44027	COURT TECHNOLOGY FUND	2,500.00	2,500.00	385.22	2,640.42	140.42	105.62 %
100-00-44028	COURT SECURITY FUND	3,500.00	3,500.00	459.07	3,184.67	-315.33	9.01 %
<u>100-00-46030</u>	INTEREST INCOME	200,000.00	200,000.00	54,259.83	335,392.71	135,392.71	167.70 %
<u>100-00-48040</u>	BURGLAR ALARM PERMITS	0.00	0.00	0.00	-1,628.19	-1,628.19	0.00 %
<u>100-00-48045</u>	SUBD ST. LIGHTS	35,000.00	35,000.00	0.00	37,240.79	2,240.79	106.40 %
<u>100-00-48055</u>	OTHER INCOME	10,000.00	10,000.00	0.00	13,547.83	3,547.83	135.48 %
<u>100-00-48061</u>	OPIOID ABATEMENT TRUST FUND	0.00	0.00	0.00	898.20	898.20	0.00 %
	Revenue Total:	9,267,801.00	9,267,801.00	105,358.07	8,208,223.47	-1,059,577.53	11.43 %
Expense							
<u>100-01-71000</u>	SALARIES & WAGES	644,356.00	644,356.00	0.00	276,130.13	368,225.87	57.15 %
<u>100-01-71001</u>	LONGEVITY	6,042.00	6,042.00	0.00	0.00	6,042.00	100.00 %
<u>100-01-71002</u>	457B	12,887.00	12,887.00	0.00	5,302.99	7,584.01	58.85 %
<u>100-01-71025</u>	TMRS	140,663.00	140,663.00	0.00	60,929.46	79,733.54	56.68 %
<u>100-01-71030</u>	PAYROLL TAXES	49,782.00	49,782.00	0.00	22,156.11	27,625.89	55.49 %
<u>100-01-71105</u>	INSURANCE BENEFITS	129,268.00	129,268.00	9,627.24	48,801.02	80,466.98	62.25 %
<u>100-01-71107</u>	HRA	4,000.00	4,000.00	0.00	0.00	4,000.00	100.00 %
<u>100-01-72045</u>	NOTICES & MAILING	10,000.00	10,000.00	270.99	1,531.60	8,468.40	84.68 %
<u>100-01-72055</u>	OFFICE SUPPLIES & PRINTING	8,500.00	8,500.00	0.00	3,234.52	5,265.48	61.95 %
<u>100-01-72060</u>	TELEPHONE	19,100.00	19,100.00	1,746.01	7,885.85	11,214.15	58.71 %
<u>100-01-72061</u>	TRAVEL & TRAINING	10,000.00	10,000.00	0.00	1,149.13	8,850.87	88.51 %
<u>100-01-72062</u>		5,000.00	5,000.00	0.00	0.00	5,000.00	100.00 %
<u>100-01-72063</u>	CERTIFICATION/LICENSE/EDUCATI	10,200.00	10,200.00	0.00	3,125.00	7,075.00	69.36 %
<u>100-01-72065</u> <u>100-01-72090</u>	MACHINE RENTAL MAINTENANCE	1,800.00	1,800.00	0.00	492.42	1,307.58	72.64 %
	MEMBERSHIPS & SUBSCRIPTIONS	5,200.00	5,200.00	0.00	2,287.67	2,912.33	56.01 %
<u>100-01-72108</u> <u>100-01-72109</u>	GEN LIABILITY/PROP/WC INS	24,933.00	24,933.00	0.00	114.66	24,818.34	99.54 %
100-01-72110	SURETY BONDS	250.00	250.00	0.00	0.00	250.00	100.00 %
100-01-72111	ELECTIONS RECORDS MANAGEMENT	1,500.00 500.00	1,500.00 500.00	0.00 0.00	0.00 0.00	1,500.00 500.00	100.00 % 100.00 %
100-01-72112	CODIFICATIONS	2,000.00	2,000.00	0.00		636.00	31.80 %
100-01-75040	OFFICE EQUIPMENT	5,000.00	5,000.00	0.00	1,364.00 5,000.00		0.00 %
100-01-76010	COMPUTER SOFTWARE SERVICES	16,207.00	16,207.00	974.16	12,133.93	0.00 4,073.07	0.00 % 25.13 %
100-01-78056	BANK FEES	1,000.00	1,000.00	0.00	0.00	1,000.00	100.00 %
100-01-78115	PUBLIC RELATIONS	15,000.00	15,000.00	0.00	2,107.14	12,892.86	85.95 %
100-02-72042	CONSULTING SERVICES	25,000.00	25,000.00	1,460.00	14,711.82	10,288.18	41.15 %
100-02-72085	TAX COLLECTOR/ASSESSOR	60,000.00	60,000.00	15,661.00	39,770.00	20,230.00	33.72 %
100-02-72120	AUDITOR	19,293.00	19,293.00	0.00	0.00	19,293.00	100.00 %
100-02-72300	LITIGATION	25,000.00	25,000.00	0.00	0.00	25,000.00	100.00 %
100-02-72310	CITY ATTORNEY	50,000.00	50,000.00	2,947.50	9,405.00	40,595.00	81.19 %
		,000.00		_,	-,	. 5,000.00	

Page 1 of 4

## Budget Report

## For Fiscal: 2024 Period Ending: 06/30/2024

		Original Total Budget	Current Total Budget	Period Activity	Fiscal Activity	Variance Favorable (Unfavorable)	Percent
100.02-72502		0	-				-
<u>100-02-72502</u> 100-02-78504		78,750.00	78,750.00	1,215.06	17,797.56	60,952.44	77.40 %
<u>100-03-72001</u>		5,000.00	5,000.00	0.00	2,414.51	2,585.49	51.71 %
100-03-72005	VILLAGE FIRE DEPARTMENT	2,205,750.00	2,205,750.00	0.00 0.00	1,194,781.83	1,010,968.17	45.83 % 40.13 %
100-04-72015	MEMORIAL VILLAGES POLICE DEPT. GARBAGE SERVICE	2,622,267.00 606,375.00	2,622,267.00 606,375.00	42,769.42	1,569,891.67 213,847.10	1,052,375.33 392,527.90	40.13 % 64.73 %
100-04-72021	STREET LIGHTS-CITY	60,000.00	60,000.00	10,866.48	20,831.32	392,327.90	65.28 %
100-04-72057	OFFICE SUPP/PRINTING - PW	2,000.00	2,000.00	0.00	578.96	1,421.04	71.05 %
100-04-72062	TRAVEL/TRAINING - PW	8,500.00	8,500.00	0.00	2,076.10	6,423.90	75.58 %
100-04-72070	MOSQUITO FOGGING CONTRACT	14,470.00	14,470.00	1,605.00	3,852.00	10,618.00	73.38 %
100-04-72091	MEMBERSHIPS/SUBS_PW	1,000.00	1,000.00	0.00	0.00	1,000.00	100.00 %
100-04-72205	UNIFORMS-PW	3,600.00	3,600.00	225.36	1,437.90	2,162.10	60.06 %
100-04-72500	PW-BUILDING INSPECTIONS	60,000.00	60,000.00	7,880.00	19,560.00	40,440.00	67.40 %
100-04-72520	TRUCK MAINTENANCE	15,000.00	15,000.00	805.97	4,372.63	10,627.37	70.85 %
100-04-72530	TRAFFIC LIGHT MAINTENANCE	3,500.00	3,500.00	0.00	2,000.00	1,500.00	42.86 %
100-04-72540	MOWING CONTRACT	75,000.00	75,000.00	8,530.00	26,430.00	48,570.00	64.76 %
<u>100-04-72541</u>	CONTRACT LABOR	25,000.00	25,000.00	0.00	6,329.25	18,670.75	74.68 %
100-04-72560	LANDSCAPING	30,000.00	30,000.00	1,442.75	8,635.14	21,364.86	71.22 %
100-04-75510	RENTAL/PURCHASE EQUIPMENT	10,000.00	10,000.00	0.00	5,582.68	4,417.32	44.17 %
<u>100-04-75550</u>	TRAFFIC SIGNS	3,000.00	3,000.00	0.00	0.00	3,000.00	100.00 %
<u>100-04-76500</u>	STREET & DRAINAGE MAINTENANCE	100,000.00	100,000.00	7,680.06	39,272.43	60,727.57	60.73 %
<u>100-04-78050</u>	BUILDING MAINTENANCE	30,000.00	30,000.00	11,510.51	25,422.68	4,577.32	15.26 %
<u>100-04-78051</u>	JANITORIAL SERVICE BLDG MAINTE	10,474.00	10,474.00	835.65	5,013.90	5,460.10	52.13 %
<u>100-04-78063</u>	STORM DISASTER FUND	300,000.00	300,000.00	26,145.00	26,145.00	273,855.00	91.29 %
<u>100-04-78540</u>	URBAN FORESTER	10,000.00	10,000.00	0.00	1,280.00	8,720.00	87.20 %
<u>100-04-78544</u>	CREDIT CARD PROCESSING FEES	3,000.00	3,000.00	0.00	1,902.81	1,097.19	36.57 %
<u>100-05-73000</u>	JUDGES & PROSECUTORS	40,000.00	40,000.00	2,000.00	16,710.00	23,290.00	58.23 %
<u>100-05-73020</u>	JURY DUTY FEES	300.00	300.00	0.00	0.00	300.00	100.00 %
<u>100-05-73025</u>	WARRANTS ISSUED	500.00	500.00	0.00	318.00	182.00	36.40 %
<u>100-05-73030</u>	COURT SUPPLIES & PRINTING	2,500.00	2,500.00	0.00	930.18	1,569.82	62.79 %
<u>100-05-73031</u>	COURT TECHNOLOGY	2,000.00	2,000.00	0.00	0.00	2,000.00	100.00 %
<u>100-05-73032</u>	COURT SECURITY	2,300.00	2,300.00	305.85	611.70	1,688.30	73.40 %
<u>100-05-73034</u>	COURT MEMBERSHIPS & SUBSCRIPT	500.00	500.00	0.00	0.00	500.00	100.00 %
<u>100-05-73035</u>	COURT-TRAVEL & TRAINING	1,500.00	1,500.00	0.00	0.00	1,500.00	100.00 %
<u>100-05-73044</u>	CREDIT CARD FEES	2,500.00	2,500.00	0.00	684.70	1,815.30	72.61 %
<u>100-05-73045</u>	COURT TAX PD TO STATE	65,000.00	65,000.00	0.00	26,630.15	38,369.85	59.03 %
<u>100-06-75041</u>	COMPUTER EQUIP. & SOFTWARE	8,500.00	8,500.00	0.00	996.90	7,503.10	88.27 %
<u>100-06-78064</u>	CAPITAL RESERVE	200,000.00	200,000.00	0.00	0.00	200,000.00	100.00 %
	Expense Total:	7,910,767.00	7,910,767.00	156,504.01	3,763,969.55	4,146,797.45	52.42 %
Fund: 100 - GF	ENERAL GOVERNMENT (01) Surplus (Deficit):	1,357,034.00	1,357,034.00	-51,145.94	4,444,253.92	3,087,219.92	-227.50 %
Fund: 200 - CAPITAL IMP	ROVEMENTS (02)						
Expense							
<u>200-01-75038</u>	STREET AND MAINTANANCE - RECU	200,000.00	200,000.00	7,432.00	31,659.83	168,340.17	84.17 %
200-01-75050	REFORESTATION	20,000.00	20,000.00	0.00	55.84	19,944.16	99.72 %
200-01-75053	OUTFALL REPAIRS	250,000.00	250,000.00	0.00	0.00	250,000.00	100.00 %
200-01-75058	STORM SEWER IMPROVEMENTS	250,000.00	250,000.00	512.50	512.50	249,487.50	99.80 %
200-01-75060	SIDEWALK REPLACEMENT	35,000.00	35,000.00	0.00	0.00	35,000.00	100.00 %
200-01-75064	STREET REPLACEMENTS - ONGOING	0.00	0.00	95,760.00	122,360.00	-122,360.00	0.00 %
200-01-75066	ESPLANADE BEAUTIFICATION	50,000.00	50,000.00	0.00	0.00	50,000.00	100.00 %
	Expense Total:	805,000.00	805,000.00	103,704.50	154,588.17	650,411.83	80.80 %
	d: 200 - CAPITAL IMPROVEMENTS (02) Total:	805,000.00	805,000.00	103,704.50	154,588.17	650,411.83	80.80 %
Expense	ROVEMENTS - MEMORIAL REPLACEMENT FUNI						
<u>210-01-75000</u>	MEMORIAL REPLACEMENT FUND	1,615,383.00	1,615,383.00	0.00	0.00	1,615,383.00	100.00 %
	Expense Total:	1,615,383.00	1,615,383.00	0.00	0.00	1,615,383.00	100.00 %
	—				0.00	4 645 202 00	100.00.9/
Fund: 210 - CAPITAL IM	PROVEMENTS - MEMORIAL REPLACEMENT	1,615,383.00	1,615,383.00	0.00	0.00	1,615,383.00	100.00 %

## **Group Summary**

Account Typ	Original Total Budget	Current Total Budget	Period Activity	Fiscal Activity	Variance Favorable (Unfavorable)	Percent Remaining
"						
Fund: 100 - GENERAL GOVERNMENT (01)						
Revenue	9,267,801.00	9,267,801.00	105,358.07	8,208,223.47	-1,059,577.53	11.43 %
Expense	7,910,767.00	7,910,767.00	156,504.01	3,763,969.55	4,146,797.45	52.42 %
Fund: 100 - GENERAL GOVERNMENT (01) Surplus (Deficit):	1,357,034.00	1,357,034.00	-51,145.94	4,444,253.92	3,087,219.92	-227.50 %
Fund: 200 - CAPITAL IMPROVEMENTS (02)						
Expense	805,000.00	805,000.00	103,704.50	154,588.17	650,411.83	80.80 %
Fund: 200 - CAPITAL IMPROVEMENTS (02) Total:	805,000.00	805,000.00	103,704.50	154,588.17	650,411.83	80.80 %
Fund: 210 - CAPITAL IMPROVEMENTS - MEMORIAL REPLACEMENT						
Expense	1,615,383.00	1,615,383.00	0.00	0.00	1,615,383.00	100.00 %
Fund: 210 - CAPITAL IMPROVEMENTS - MEMORIAL REPLACEMENT	1,615,383.00	1,615,383.00	0.00	0.00	1,615,383.00	100.00 %
Report Surplus (Deficit):	-1,063,349.00	-1,063,349.00	-154,850.44	4,289,665.75	5,353,014.75	503.41 %

## **Fund Summary**

Fund	Original Total Budget	Current Total Budget	Period Activity	Fiscal Activity	Variance Favorable (Unfavorable)	
100 - GENERAL GOVERNMENT (01	1,357,034.00	1,357,034.00	-51,145.94	4,444,253.92	3,087,219.92	
200 - CAPITAL IMPROVEMENTS (0:	-805,000.00	-805,000.00	-103,704.50	-154,588.17	650,411.83	
210 - CAPITAL IMPROVEMENTS - N	-1,615,383.00	-1,615,383.00	0.00	0.00	1,615,383.00	
Report Surplus (Deficit):	-1,063,349.00	-1,063,349.00	-154,850.44	4,289,665.75	5,353,014.75	

22
X
~
LL.
÷
5
5
ŏ
U
ä
.≚
C
5
Ĩ
2
4
Ň
ö
3

			7	Year 2022						Year 2023						Year 2024		
		<b>Citations</b> vs	sv <b>sn</b>					<b>Citations</b> vs	SV <mark>Sr</mark>					<b>Citations</b> vs	sn <mark>su</mark>			
Month	Total Cases	Warnings	ings	Revenues*	Retained	Remitted	Total Cases	Warnings	sbu	Revenues*	Retained	Remitted	<b>Total Cases</b>	Warnings	nings	Revenues*	Retained	Remitted
	Filed	Ċ	.M.		by City	to State	Filed	Ċ	N.		by City	to State	Filed	<u>י</u>	Ņ		by City	to State
Jan.	30	18	12	\$12,675	\$8,623	4,052	201	94	107	\$17,968	\$11,754	\$6,214	216	112	104	\$23,782	\$14,989	\$8,793
Feb.	158	81	77	\$14,241	\$10,007	4,234	215	66	116	\$16,763	\$11,176	\$5,587	272	130	142	\$23,949	\$15,298	\$8,651
March	157	79	78	\$20,420	\$14,663	\$5,657	127	60	67	\$24,811	\$16,495	\$8,316	278	140	138	\$29,019	\$19,833	\$9,186
April	120	60	60	\$18,034	\$5,749	\$12,285	166	70	96	\$16,709	\$11,396	\$5,313	281	140	141	\$25,022	\$17,188	\$7,834
Мау	175	92	83	\$15,498	\$9,778	\$5,721	155	80	75	\$20,168	\$13,533	\$6,635	279	134	145	\$21,304	\$13,540	\$7,764
June	133	87	46	\$17,689	\$12,246	\$5,443	130	72	58	\$20,621	\$13,271	\$7,350	203	<del>6</del> 3	110	<b>\$21,522</b>	\$14,445	\$7,077
July	152	74	78	\$16,461	\$11,295	\$5,167	206	113	93	\$17,059	\$11,615	\$5,444						
Aug.	144	67	77	\$11,040	\$6,784	\$4,256	228	118	110	\$15,144	\$10,061	\$5,083						
Sept.	173	105	68	\$24,690	\$16,131	\$8,559	216	126	90	\$24,709	\$16,568	\$8,141						
Oct.	212	102	110	\$11,911	\$7,429	\$4,483	200	103	97	\$19,744	\$12,968	\$6,776						
Nov.	168	75	93	\$16,845	\$10,409	\$6,436	148	70	74	\$23,248	\$8,378	\$14,869						
Dec.	167	76	91	\$14,358	\$9,073	\$5,285	251	124	126	\$14,188	\$9,572	\$4,616						
TOTAL	1789	916	873	<i>\$193,861</i>	\$122,187	\$71,577	2243	1129	1109	\$231,130	<i>\$146,786</i>	\$84,343	1529	749	780	<i>\$</i> 144,598	<i>\$95,293</i>	\$49,305
Monthly Avg	89.92	89.92 46.5	42.6	\$10,504.96	\$6,595.39	3901.33	127.42	94.1	92.4	\$19,260.87	\$12,232.17	\$12,232.17	127.42 62.4	62.4	65	<b>\$12,049.79</b>	\$7,941.04 \$4,108.75	\$4,108.75
												r.						

\*REVENUES INCLUDES BONDS THAT HAVE BEEN APPLIED



Raymond Schultz Chief of Police

TO: MVPD Police Commissioners

FROM: R. Schultz, Chief of Police

REF: June 2024 Monthly Report

During the month of June, MVPD responded/handled a total of 7,668 calls/incidents. 6,287 House Watch checks were conducted. 672 traffic stops were initiated with 683 citations being issued for 1157 violations. (Note: 15 Assists in Hedwig, 122 in Houston, 4 in Spring Valley and 0 in Hillshire)

Calls/Events by V	/illage were:				
Village	Calls/YTD	House Watches/YTD	Accidents	Citations Resp	onse Time
Bunker Hill:	2486/11163	2119/8695	3	259/177/436	9@4:05
Piney Point:	2028/8373	1650/5939	2	225/166/391	11@3:45
Hunters Creek:	2956/13066	2517/9929	9	193/137/330	13@4:04
			Cit	es/Warn/Total	33@4:04
Type and frequen	ncy of calls for .	service/citations include:			
Call Type	#	Call Type	#	Citations	#
False Alarms:	130	Ord. Violations:	17	Speeding:	132
Animal Calls:	17	Information:	8	Exp. Registrati	on 325
ALPR Hits:	27	Suspicious Situations	s 73	Ins	150
Assist Fire:	66	Loud Party	13	No License	130
Assist EMS:	34	Welfare Checks:	10	Red Light	24
Accidents:	14			Fake Plate	48

*This month the department generated a total of 84 police reports. BH-28, PP-23, HC-27, HOU-6, HED–0, SV-0* 

Crimes Against of Persons	(0)		
Assault (DV)	0		
Crimes Against Property	(4)		
Burglary of a Habitation	1	Burglary of a Building	1
Theft of a Motor Vehicle	1	Identity Theft	1
Petty/Quality of Life Crimes/Ever	nta (20)		
	<u>, , , , , , , , , , , , , , , , , ,</u>		-
ALPR Hits (valid)	6	Weapons Charge	2
Accidents	14	Misc	38
Warrants	12	UUMV	4
DWI	3	Criminal Mischief	1
Arrest Summary: Individuals Arro	ested $(20)$		
· · · · ·	<u>_</u>	<b>D</b> -1	2
Warrants	12	Felony	2
Class 3 Arrests	3	DWI	3

Budget YTD:	Expense	Budget	%
Personnel Expense:	2,893,777	6,466,610	44.7%
• Operating Expense:	643,892	1,110,490	57.9%
• Total M&O Expenditures:	3,537,669	7,577,100	46.7%
• Capital Expenses:	401,877	289,700	138.7%
• Net Expenses:	3,939,546	7,866,800	50.0%

Follow-up on Previous Month Items/Requests from Commission

- 2025 budget approved by all 3 cities.
- MVPD personnel have attended 3 meetings with FEMA and State disaster reimbursement teams as we prepare our funding application.

Personnel Changes/Issues/Updates

- Officer Salazar submitted paperwork to retire 7/31/24. We do have an interested applicant who has been on the officer hire waiting list. Detectives are completing a background update and will schedule the candidate for a Chief's selection interview.
- Commander Baker completed the LEMIT 9-week training program hosted by Sam Houston University.

## Major/Significant Events

- 6/26/24. The Shell Gas Station on the Katy Freeway frontage road was broken into during the overnight hours. Officers arrived on scene in under 3 minutes. Through the use of video surveillance and the ALPR system officers located and identified a suspect vehicle. Detectives made contact with the vehicle owner and her boyfriend who was using the vehicle at the time of the burglary. The investigation is on-going.
- MVPD staff participated in an area wide ALPR meeting with surrounding agencies hosted by HPD.

Status Update on Major Projects

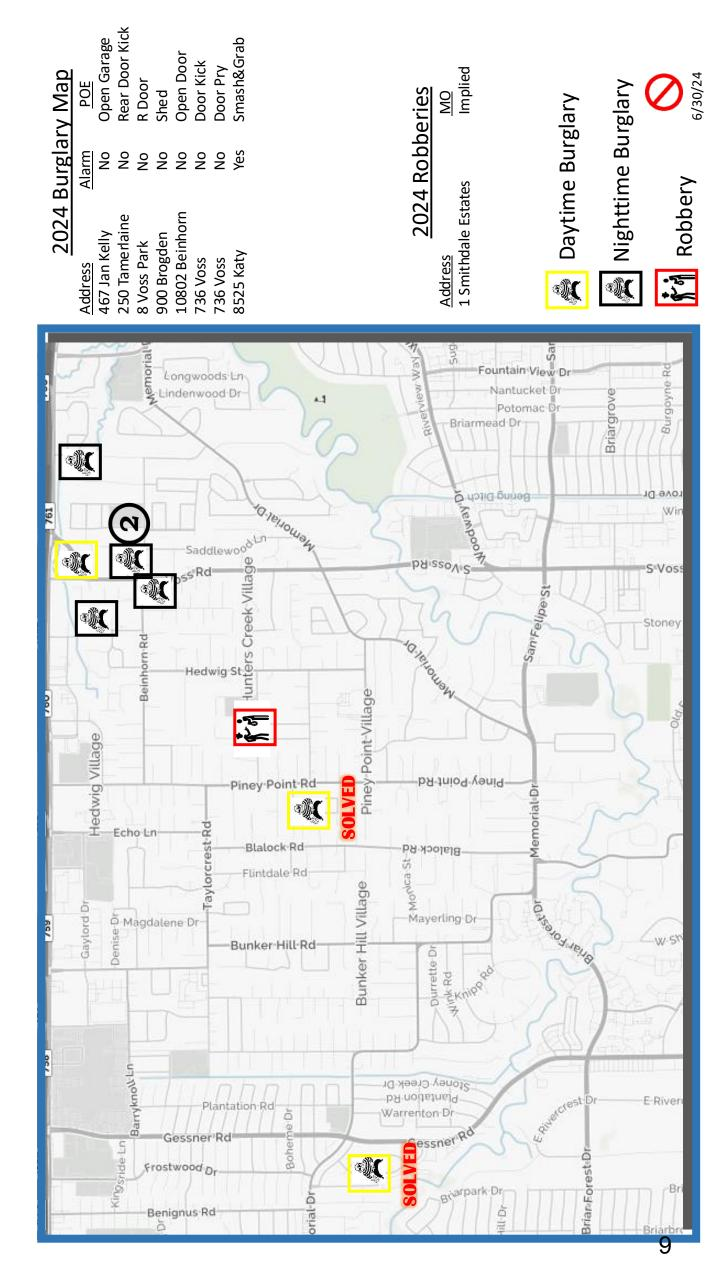
- The V-linc registration page has been updated to include Hedwig, Spring Valley and Hillshire villages. Village Fire has been set up with an administrator account, and they now have the ability to send emergency notifications to all 6 villages.
- The 2024 CIP Gutter Installation Project is now complete.
- MVPD dispatch personnel completed a second master list for FEMA debris clean-up crews. 168 homes were identified as having debris remaining.

## Community Projects

- The DARE vehicle was remarked with a new graphics package.
- The newly donated Dodge Challenger Traffic Enforcement Vehicle has been completed and will be unveiled at the VIF Parade.
- A Family Music Bingo night has been scheduled for July 10, 2024, and will be held at Chapelwood Church.
- The department sponsored a RAD class during the month and had 11 attendees.

## V-LINC new registrations in June +29

BH – 1699(+7) PP – 1179 (+16) HC – 1678 (+5) Out of Area – 629 (+1)



2024 Auto Burglary Map

<u>2024 Auto puigiai y ivia</u>	
Address	POE
<mark>8333 Katy Fwy</mark>	Win
8525 Katy Fwy	UNL*
<u>10614 Gawain</u>	Win
10611 Twelve Oaks	UNL
11615 Starwood	UNL
<u>10710 Marsha</u>	Win
11321 Green Vale	UNL
2102 S. Piney Point	UNL
750 W. Creekside	UNL
29 Windemere	UNL
7 Hunters Ridge	UNL
218 Tamerlaine	UNL
8400 Hunters Creek Drive	UNL

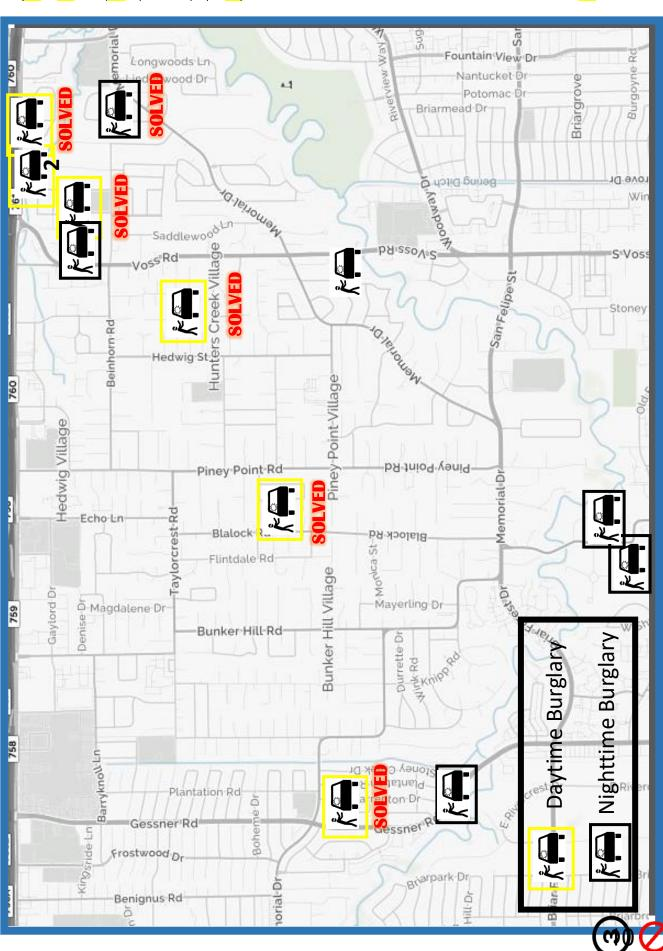
Blue Entry = Actual Location Unknown Underlined Contractor

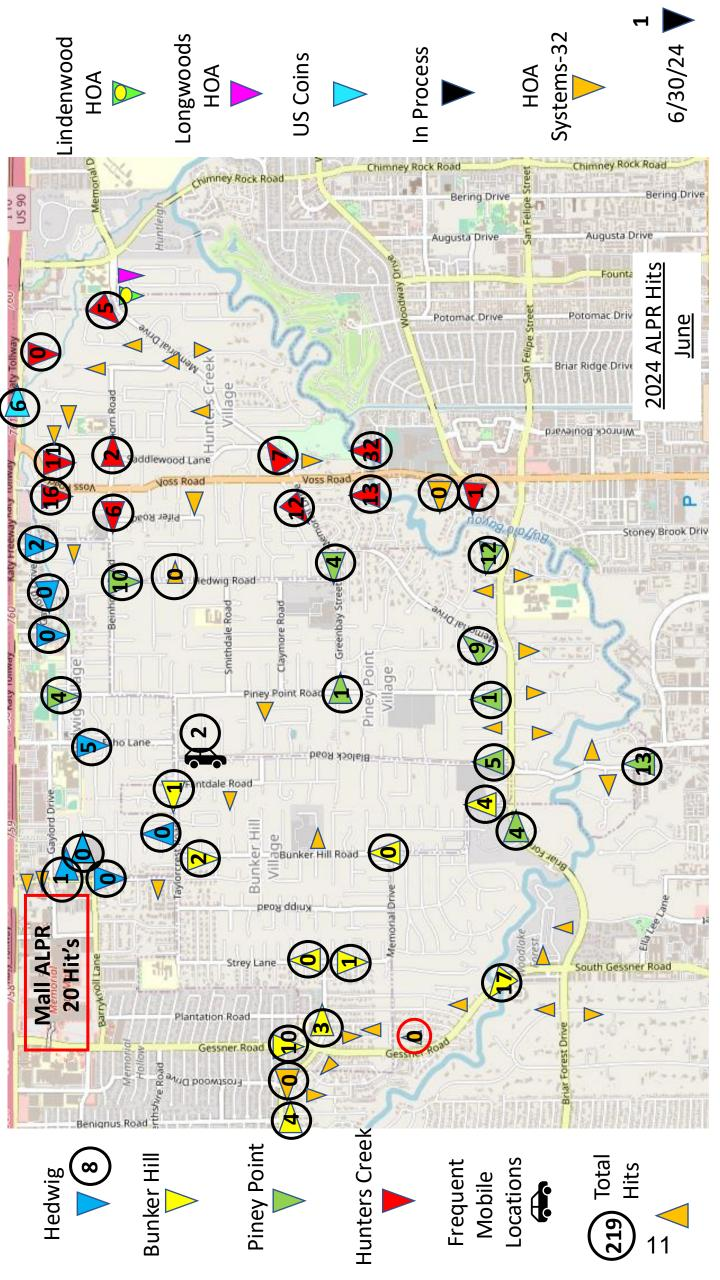
6/30/24

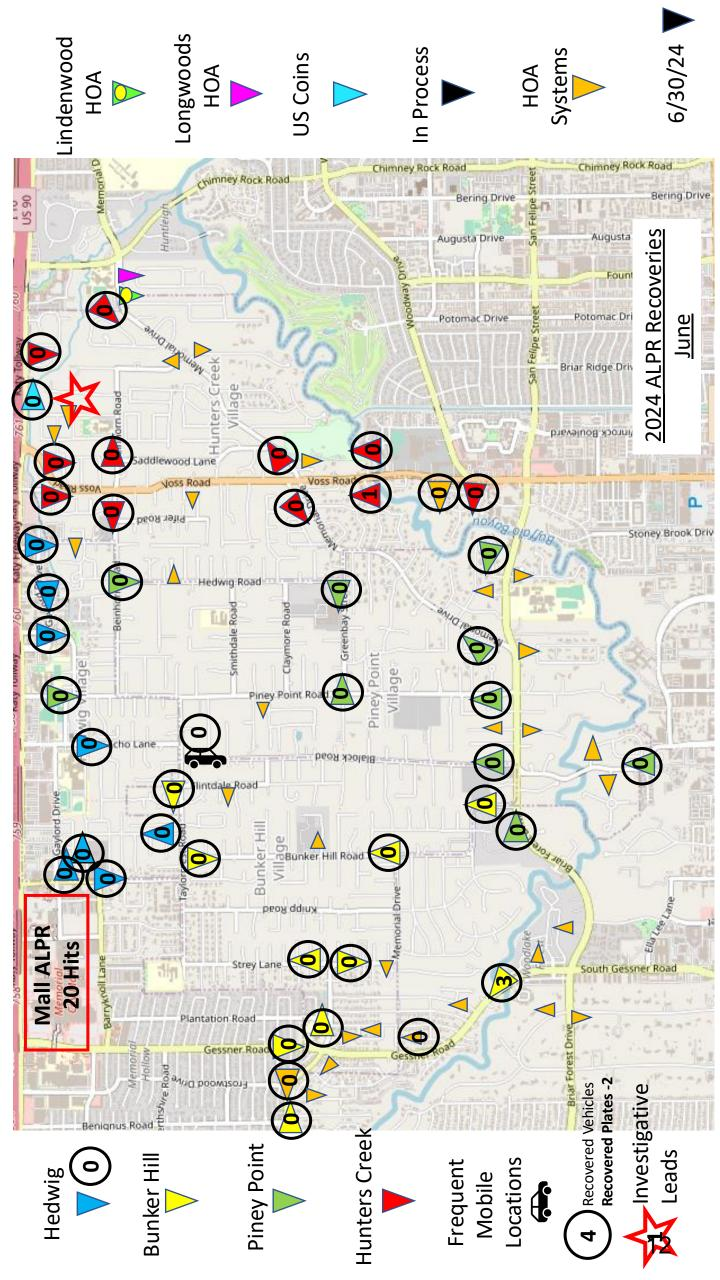
SOLVED



Lock/Win Punch







lts
len
<u>ס</u>
2
_
ta
Ó
$\vdash$
4
2
20

			J										
2024	Lrimes Against	Crimes Against	Quality of Life	Total	Arrests	Incidents	House Checks	YTD BH INC	YTD BH HC	YTD PP INC	YTD PP HC	YTD HC INC	YTD HC HC
	Persons	Property	Incidents						)	)	)	)	)
anuary	1	15	56	72	16	4171	2668	1543	1139	1014	626	1391	902
February	0	14	54	68	20	4168	2666	1332	959	1012	631	1592	1076
March	1	13	60	74	23	6259	4710	2168	1794	1440	1027	2418	1886
April	1	13	62	93	18	5090	3410	1664	1201	1168	746	1997	1462
Мау	4	12	59	81	18	6629	4830	1970	1483	1711	1259	2712	2086
June	0	4	80	84	20	7668	6287	2486	2119	2028	1650	2956	2517
July													
August													
September													
October													
November													
December													
Total	7	71	394	472	115	33985	24571	11163	8695	8373	5939	13066	9929
2023 Totals	17	165	707	890	182	70947	54496	23709	19196	18915	14104	26305	20685
Difference													
% Change													

# 2022 Officer Committed Time to Service Report

Employee Name		Jan	Feb	Mar	Apr	May	Jun	Jul	Aug	Sep	Oct	Nov	Dec	Reports	Cites
ALSALMANI, ALI		42:52:14	21:30:58	37:06:28	39:40:38	29:11:47	21:19:14							5	49
BAKER, BRIAN C	*	1:42:24	0:00:00	0:35:27	00:00:0	5:28:23	00:00:0								
BALDWIN, BRIAN		18:24:30	18:59:44	28:33:24	12:32:18	25:18:28	17:32:21								3
<b>BIEHUNKO, JOHN</b>		29:52:43	23:36:19	16:45:56	2:46:50	31:48:33	14:03:45							4	24
BOGGUS, LARRY	*	17:35:09	2:23:10		2:00:05	8:46:03	2:13:55								
BURLESON, Jason		15:26:34	17:28:59	23:36:15	18:09:57	23:03:35	21:06:52							2	11
BYRD, Rachied		16:41:02	19:39:50	28:19:05	18:59:35	34:27:36	21:25:30							3	28
CANALES, RALPH EDWARD		11:43:19	21:55:59	12:07:49	24:49:15	27:18:18	14:37:47							3	21
CERNY, BLAIR C.	*	8:13:37	4:59:13	6:27:38	1:32:05	11:11:53	0:32:05								
ECKERFIELD, Dillion		28:07:09	19:02:55	24:52:06	21:17:02	32:47:20	29:22:43							۷	31
GONZALEZ, Jose		25:11:16	38:38:30	42:44:53	28:18:25	33:35:21	32:48:15							1	44
HARWOOD, NICHOLAS		23:18:34	3:07:14	17:43:56	28:44:11	23:39:26	21:24:06							۷	21
JARVIS, RICHARD		38:50:40	18:16:56	20:10:21	23:20:37	20:00:23	15:05:02							4	24
JOHNSON, JOHN		23:33:58	25:28:12	17:06:23	26:43:12	18:18:53	25:55:58							2	40
JONES, ERIC	*	0:38:31	0:20:04	0:00:00	0:44:28	3:35:26	0:00:00								
KING, JEREMY		25:19:16	3:26:38	8:51:33	15:09:40	14:54:54	9:42:39							1	19
KUKOWSKI, Andy		17:46:52	28:55:17	26:00:53	27:31:26	36:18:46	36:09:41							11	70
MCELVANY, ROBERT		9:50:58	13:31:08	15:27:23	12:42:36	24:15:26	10:58:33								27
ORTEGA, Yesenia		17:06:45	16:36:54	25:13:15	22:16:07	28:41:06	4:19:29							1	25
OWENS, LANE	*	0:00:00	0:00:00	0:00:00	0:00:04	0:43:27	0:00:00								
PAVLOCK, JAMES ADAM		18:45:35	13:47:20	4:25:06	7:20:01	13:50:46	4:19:29							1	14
RODRIGUEZ, CHRISTOPHER	*	10:18:14	7:50:54	8:54:16	4:38:53	5:10:26	0:00:00								
RODRIGUEZ, JOSE		19:14:42	9:18:19	35:52:06	24:27:30	18:17:11	39:53:26							۷	61
RODRIGUEZ, REGGIE		21:17:14	16:39:22	21:01:10	25:15:09	19:00:03	20:16:46							3	26
SALAZAR, Efrain	*	5:05:08	9:09:05	19:39:29	9:20:02	18:09:37	6:09:20							1	6
SCHULTZ, RAYMOND	*	0:47:13	0:35:00	0:10:09	1:27:19	8:32:27	0:10:32								
SILLIMAN, ERIC		22:54:37	17:51:55	13:37:07	34:21:51	19:46:38	17:36:23							11	49
SPRINKLE, MICHAEL		10:04:21	9:13:16	15:52:47	9:22:48	12:47:28	12:51:53							1	20
TAYLOR, CRAIG		11:35:43	19:13:52	14:00:25	24:44:23	23:44:56	23:56:03							2	27
VALDEZ, JUAN		20:53:02	25:56:16	30:29:02	18:24:20	17:19:05	11:47:16								14
VASQUEZ, MONICA	*	6:06:52	4:05:50	4:45:31	0:31:31	14:59:43	3:03:36							1	1
WHITE, TERRY		16:04:09	18:55:51	33:33:09	25:22:46	23:51:43	18:24:40							9	25
	<i>+</i> = ∗	Admin											Total	84	683
Dispatch Committed Time															
911 Phone Calls	t	237	243	276	305	488	344								
	ļ		1000	1000		÷10000	0,00	ſ			ſ				

3700 Phone Calls DP General Phone Calls\* Radio Transmissions \* This is the minimal time as all internal calls route through the 3700 number.

\* 4 days of data missing due to equip failure.

2048 53:21:16 344

488 2297\* 41:50:20\* 9991\*

9189

10946

10382

9754

9871

				•							_					
	<b>P</b> <sup>1</sup>	M-1 1	ALPR Reco		15.1	D'			12.1	Plate	Recoveri		D. 1			
Num	Plate	Vehicle	Loc	Val	Links	Date	Plate Reco		Links			Plate Recov	Date	Links		
1	SVL2616	Kia Soul	24 \$		CC Fraud/Theft	7-Jan	6VKC128	1/23/202								
2 3	CWS6686	Chev PU GMC Arcac	21 \$	10,000.00	Fraud	9-Jan	RKN392 DWJ6774	2/4/202								
	SSP9798 KPL1936	GNIC Arcac Chev1500	19 \$	46,000.00 40,000.00		18-Jan	4B8105K	2/15/202								
4 5	TMV3732	BMW	12 \$	35,000.00	Repeat Offender Fraud	2-Feb 16-Feb	488105K	3/2/202 3/11/202	4 Dup/Frd							
6	SRY8618	ToyMaur	22 \$ 23 \$	28,000.00	Flauu	8-Mar	DV7ZHH	3/11/202								
ь 7	MXG5703				Warrant	8-iviar 9-Mar	DV72HH									
8	JBG9307	ToyRav4	5 \$	26,000.00	Stolen Plate on veh		ТКХ6267		4 Driver DNK 4 Arrested							
8 9	NVK8218	LexNX	1 \$ 27 \$	13,000.00	Stolen Plate on ven	11-Mar	8LL173									
9 10		HyudElan		18,000.00	Stolon Plate on yoh	2-Apr	7B2889H		4 Cited/Tow							
10	SXW4908 4463G98	NissV200 Ford Mus	2 \$	42,000.00	Stolen Plate on veh	4-Apr	782889H KDW2425		4 Cited/Tow							
12	4463G98 W297HO	BMW	2 \$ 31 \$		On tow trk Fraud/Fugitive	16-Apr 8-May	386565H	5/23/202	4 Cited/Tow							
12	DOUQ11	Audi	19 \$		Fraud/Fugitive	10-May	RGJ6630	5/25/202								
13	AM34158	Chevy	13 \$		Fugitive	15-May	TFN6035	6/19/202								
15	TFH8929	Jeep	22 \$	30,000.00	Tugitive	9-Jun	KSL1318	6/26/202								
16	BY59PS	ToyCor	13 \$	14,000.00		13-Jun	KJLIJ18	0/20/202	+ Owner							
10	RXS0863	BMW	13 \$		Eluding HPD arrest	15-Jun 15-Jun										
18	LNT9834	Hynd Alnt	13 \$	18,000.00		27-Jun										
19	LIN19654	Hyllu Allit	12 2	18,000.00	Diugs	27-Juli										
20																
20																
22																
22																_
25							Firearm in	vohielo		Vehicle foun	d to bo St	alaa				
25							Temp Tag	venicie		Hotlist	u to be st	Ulen				
26							Temp Tag			Hotist						
27							Located but	Flod								
28							Date Plate	Camera		Date	Plate	Camera		Date	Plate	Ca
29							3-Jan SFG3451	Camera 7		Date	riate	Califera		Date	Flate	Ca
30							9-Jan SGN1517	13								
31							28-Mar W197102	22								
32							20-10181 00137102	22								
33																
34																
25							Pupawaya	/Miccing		Commu	unity Safet	v Hotlict				
35 36							Runaway				unity Safet					
36							5 27 24 SNV961			1/8/2024	LCP9497	32				
36 37											LCP9497	32				
36 37 38										1/8/2024	LCP9497	32				
36 37 38 39							5 27 24 SNV961	3 2		1/8/2024 4/19/2024	LCP9497 LCP9497	32				
36 37 38 39 40								3 2	crimes = (	1/8/2024 4/19/2024	LCP9497 LCP9497	32				
36 37 38 39 40 41							5 27 24 SNV961	3 2	crimes = (	1/8/2024 4/19/2024	LCP9497 LCP9497	32				
36 37 38 39 40 41 42							5 27 24 SNV961	<sup>32</sup> d in other		1/8/2024 4/19/2024 69%	LCP9497 LCP9497	32				
36 37 38 39 40 41 42 43							5 27 24 SNV961	<sup>32</sup> d in other	crimes = ( Other Agencie	1/8/2024 4/19/2024 69%	LCP9497 LCP9497	32				
36 37 38 39 40 41 42 43 44							5 27 24 SNV961	<sup>32</sup> d in other		1/8/2024 4/19/2024 69%	LCP9497 LCP9497	32				
36 37 38 39 40 41 42 43 44 45							5 27 24 SNV961	<sup>32</sup> d in other		1/8/2024 4/19/2024 69%	LCP9497 LCP9497	32				
36 37 38 39 40 41 42 43 44 45 46							5 27 24 SNV961	<sup>32</sup> d in other		1/8/2024 4/19/2024 69%	LCP9497 LCP9497	32				
36 37 38 39 40 41 42 43 44 45 46 47							5 27 24 SNV961	<sup>32</sup> d in other		1/8/2024 4/19/2024 69%	LCP9497 LCP9497	32				
36 37 38 39 40 41 42 43 44 45 46 47 48							5 27 24 SNV961	<sup>32</sup> d in other		1/8/2024 4/19/2024 69%	LCP9497 LCP9497	32				
36 37 38 39 40 41 42 43 44 45 46 47 48 49							5 27 24 SNV961	<sup>32</sup> d in other		1/8/2024 4/19/2024 69%	LCP9497 LCP9497	32				
36 37 38 39 40 41 42 43 44 45 46 47 48 49 50							5 27 24 SNV961 10 of 14 involve	3 2 d in other HOT List Hits	Other Agenci	1/8/2024 4/19/2024 69%	LCP9497 LCP9497	32				
36 37 38 39 40 41 42 43 44 45 46 47 48 49 50 51							5 27 24 SNV961 10 of 14 involve	3 2 d in other HOT List Hits	Other Agencie	1/8/2024 4/19/2024 69% es	LCP9497 LCP9497	32				
36 37 38 39 40 41 42 43 44 45 46 47 48 49 50 51 52							5 27 24 SNV961 10 of 14 involve ALPR Stop Plate	3 2 d in other HOT List Hits	Other Agenci leported as Re Agency	1/8/2024 4/19/2024 <b>69%</b> es	LCP9497 LCP9497	32				
36 37 38 39 40 41 42 43 44 45 46 47 48 49 50 51 52 53							5 27 24 SNV961 10 of 14 involve	3 2 d in other HOT List Hits	Other Agencie teported as Re Agency HPD	1/8/2024 4/19/2024 <b>69%</b> es covered Date 4-Jan	LCP9497 LCP9497	32				
36 37 38 39 40 41 42 43 44 45 46 47 48 49 50 51 52 53 54							5 27 24 SNV961 10 of 14 involve ALPR Stop Plate NLM7574 3882-E22	d in other HOT List Hits	Other Agencie Reported as Ree Agency HPD HPD	1/8/2024 4/19/2024 <b>69%</b> es covered Date 4-Jan 23-Jan 23-Jan	LCP9497 LCP9497	32				
36 37 38 39 40 41 42 43 44 45 46 47 48 49 50 51 52 53 54 55							5 27 24 SNV961 10 of 14 involve ALPR Stop Plate NLM7574 3882-E22 TL/23827	d in other HOT List Hits s Located not f ALPR 8 20 13	Other Agencie leported as Re Agency HPD HPD C5	1/8/2024 4/19/2024 <b>69%</b> es covered Date 4-Jan 23-Jan 23-Jan	LCP9497 LCP9497	32				
36 37 38 39 40 41 42 43 44 45 46 47 48 49 50 51 52 53 54 55 56							5 27 24 SNV961 10 of 14 involve ALPR Stop Plate NLM7574 3882-222 TL23887 KDW2425	d in other HOT List Hits Located not fi ALPR 8 20 13 13	Other Agencie teported as Re Agency HPD HPD C5 HPD	1/8/2024 4/19/2024 699% es covered Date 4-Jan 23-Jan 23-Jan 22-Apr 22-May	LCP9497 LCP9497	32				
36 37 38 39 40 41 42 43 44 45 46 47 48 49 50 51 52 53 55 55 55 55 55 55 55							5 27 24 SNV961 10 of 14 involve ALPR Stop Plate NLM7574 3882-E22 TL23887 KDW2425 TL81231	d in other HOT List Hits	Other Agencie leported as Re Agency HPD HPD HPD CS HPD HPD HPD	1/8/2024 4/19/2024 <b>69%</b> es covered Date 4-Jan 23-Jan 25-Apr 22-May 22-May	LCP9497 LCP9497	32				
36 37 38 39 40 41 42 43 44 45 46 47 48 49 50 51 52 53 55 55 55 55 55 55 55 55							5 27 24 SNV961 10 of 14 involve ALPR Stop Plate NLM7574 3882-222 TL23887 KDW2425	d in other HOT List Hits Located not fi ALPR 8 20 13 13	Other Agencie teported as Re Agency HPD HPD C5 HPD	1/8/2024 4/19/2024 699% es covered Date 4-Jan 23-Jan 23-Jan 22-Apr 22-May	LCP9497 LCP9497	32				
36 37 38 39 40 41 42 43 44 45 46 47 48 49 50 51 52 53 54 55 55 55 55 55 59							5 27 24 SNV961 10 of 14 involve ALPR Stop Plate NLM7574 3882-E22 TL23887 KDW2425 TL81231	d in other HOT List Hits	Other Agencie leported as Re Agency HPD HPD HPD CS HPD HPD HPD	1/8/2024 4/19/2024 <b>69%</b> es covered Date 4-Jan 23-Jan 25-Apr 22-May 22-May	LCP9497 LCP9497	32				
36 37 38 39 40 41 42 43 44 45 46 47 48 49 50 51 52 53 54 55 56 57 58							5 27 24 SNV961 10 of 14 involve ALPR Stop Plate NLM7574 3882-E22 TL23887 KDW2425 TL81231	d in other HOT List Hits	Other Agencie leported as Re Agency HPD HPD HPD CS HPD HPD HPD	1/8/2024 4/19/2024 <b>69%</b> es covered Date 4-Jan 23-Jan 25-Apr 22-May 23-May 2-3-May	LCP9497 LCP9497	32				
36 37 38 39 40 41 42 43 44 45 46 47 48 49 50 51 52 53 54 55 55 55 55 55 59							5 27 24 SNV961 10 of 14 involve ALPR Stop Plate NLM7574 3882-E22 TL23887 KDW2425 TL81231	d in other HOT List Hits	Other Agencie leported as Re Agency HPD HPD HPD CS HPD HPD HPD	1/8/2024 4/19/2024 <b>69%</b> es covered Date 4-Jan 23-Jan 25-Apr 22-May 23-May 2-3-May	LCP9497 LCP9497	32				
36 37 38 39 40 41 42 43 44 45 46 47 48 49 50 51 52 53 54 55 56 57 58 59 60							5 27 24 SNV961 10 of 14 involve ALPR Stop Plate NLM7574 3882-E22 TL23887 KDW2425 TL81231	d in other HOT List Hits	Other Agencie leported as Re Agency HPD HPD HPD CS HPD HPD HPD	1/8/2024 4/19/2024 <b>69%</b> es covered Date 4-Jan 23-Jan 25-Apr 22-May 23-May 2-3-May	LCP9497 LCP9497	32				
36 37 38 39 40 41 42 43 44 45 46 47 48 49 50 51 52 53 55 55 55 55 55 56 57 58 9 60 61							5 27 24 SNV961 10 of 14 involve ALPR Stop Plate NLM7574 3882-E22 TL23887 KDW2425 TL81231	d in other HOT List Hits	Other Agencie leported as Re Agency HPD HPD HPD CS HPD HPD HPD	1/8/2024 4/19/2024 <b>69%</b> es covered Date 4-Jan 23-Jan 25-Apr 22-May 23-May 2-3-May	LCP9497 LCP9497	32				
36 37 38 39 40 41 42 43 44 45 46 47 48 49 50 51 52 53 54 55 55 57 58 9 60 61 62							5 27 24 SNV961 10 of 14 involve ALPR Stop Plate NLM7574 3882-E22 TL23887 KDW2425 TL81231	d in other HOT List Hits s Located not t ALPR 8 20 13 13 13	Other Agencie leported as Re Agency HPD HPD HPD CS HPD HPD HPD	1/8/2024 4/19/2024 <b>69%</b> es covered Date 4-Jan 23-Jan 25-Apr 22-May 23-May 2-3-May	LCP9497 LCP9497	32				
36 37 38 39 40 41 42 43 44 45 46 47 48 49 50 51 55 55 55 55 55 55 59 60 61 62 63							5 27 24 SNV961 10 of 14 involve ALPR Stop Plate NLM7574 3882-E22 TL23887 KDW2425 TL81231	d in other HOT List Hits s Located not t ALPR 8 20 13 13 13	Other Agencie leported as Re Agency HPD HPD HPD CS HPD HPD HPD	1/8/2024 4/19/2024 <b>69%</b> es covered Date 4-Jan 23-Jan 25-Apr 22-May 23-May 2-3-May	LCP9497 LCP9497	32				
36 37 38 39 40 41 42 43 44 45 46 47 48 49 50 51 52 53 55 55 56 57 58 9 60 61 62 63 64							5 27 24 SNV961 10 of 14 involve ALPR Stop Plate NLM7574 3882-E22 TL23887 KDW2425 TL81231	d in other HOT List Hits s Located not t ALPR 8 20 13 13 13	Other Agencie leported as Re Agency HPD HPD HPD CS HPD HPD HPD	1/8/2024 4/19/2024 <b>69%</b> es covered Date 4-Jan 23-Jan 25-Apr 22-May 23-May 2-3-May	LCP9497 LCP9497	32				
36 37 38 39 40 41 42 43 44 45 46 47 48 49 50 51 52 53 54 55 56 60 61 62 63 64 65							5 27 24 SNV961 10 of 14 involve ALPR Stop Plate NLM7574 3882-E22 TL23887 KDW2425 TL81231	d in other HOT List Hits s Located not t ALPR 8 20 13 13 13	Other Agencie leported as Re Agency HPD HPD HPD CS HPD HPD HPD	1/8/2024 4/19/2024 <b>69%</b> es covered Date 4-Jan 23-Jan 25-Apr 22-May 23-May 2-3-May	LCP9497 LCP9497	32				
36 37 38 39 40 41 42 43 44 45 46 47 48 49 50 51 52 53 55 55 55 55 55 55 60 61 62 63 66 55			s	506,500.00			5 27 24 SNV961 10 of 14 involve ALPR Stop Plate NLM7574 3882-E22 TL23887 KDW2425 TL81231	d in other HOT List Hits s Located not t ALPR 8 20 13 13 13	Other Agencie leported as Re Agency HPD HPD HPD CS HPD HPD HPD	1/8/2024 4/19/2024 <b>69%</b> es covered Date 4-Jan 23-Jan 25-Apr 22-May 23-May 2-3-May	LCP9497 LCP9497	32				
36 37 38 39 40 41 42 43 44 45 46 47 48 49 50 51 52 53 55 55 55 55 55 55 60 61 62 63 66 55			ŝ	506,500.00			5 27 24 SNV961 10 of 14 involve ALPR Stop Plate NLM7574 3882-E22 TL23887 KDW2425 TL81231	d in other HOT List Hits s Located not t ALPR 8 20 13 13 13	Other Agencie leported as Re Agency HPD HPD HPD CS HPD HPD HPD	1/8/2024 4/19/2024 <b>69%</b> es covered Date 4-Jan 23-Jan 25-Apr 22-May 23-May 2-3-May	LCP9497 LCP9497	32				
36 37 38 39 40 41 42 43 44 45 50 51 52 55 55 55 55 55 55 55 55 55 55 55 55			ş	506,500.00			5 27 24 SNV961 10 of 14 involve ALPR Stop Plate NLM7574 3882-E22 TL23887 KDW2425 TL81231	d in other HOT List Hits s Located not t ALPR 8 20 13 13 13	Other Agencie leported as Re Agency HPD HPD HPD CS HPD HPD HPD	1/8/2024 4/19/2024 <b>69%</b> es covered Date 4-Jan 23-Jan 25-Apr 22-May 23-May 2-3-May	LCP9497 LCP9497	32				

rogram Summary			
2024 Value	\$ 506,500.00	Recovered	13
2023 Value	\$ 646,500.00	Recovered	30
2022 Value	\$ 1,733,000.00	Recovered	74
54 2021 Value	\$ 1,683,601.00	Recovered	75
2020 Value	\$ 1,147,500.00	Recovered	61
2019 Value	\$ 438,000.00	Recovered	22
Program Total	\$ 6,155,101.00		275

			INVESTIGATIVE L	EADS/Solves							
Crime	Plate	Date	ALPR	Crime	Plate	Date	ALPR	Crime	Date	Plate	ALPR
Package Theft	TPK9834	3-Jan	P- Kensington	Mail Theft	SJB2869	3/8/2024	29, Bridlewood				
BMV-Crim Mischief	100059B	3-Jan	P - US Coins	Mail Theft	SJB2869	3/15/2024	21				
Theft of Lawn Eq	4297A98	4-Jan	2	Burglary of a Hab.	1RPFR	3/16/2024	1,31				
Mail Theft	SXS7885	5-Jan	6	Burg of Hab	WV TLL2498	4/1/2024	5				
Hotlist Theft	TPK9834	7-Jan	13	Auto Theft	TZJ4122	4/11/2024	6				
BMV suspects	SGN1517	9-Jan	13	Crim Tres	TFM3379	5/18/2024	7				
Package Thief	BW6J592	10-Jan	Bellaire	Robbery	NMF0683	5/21/2024	Hickory Rid				
FSGI	PRM6967	23-Jan	P-Still	Burglary of a Buss.	RPY6912	6/28/2024	US Coins				
FSGI	8XSG491	27-Jan	1								
Runaway	RKH0399	2-Feb	12								
Theft of Lawn Eq	BW6J592	9-Feb	2								
BMV Att	TSP9824	16-Feb	18								
BMV		22-Feb	12								
Susp Event	TJJ0901	4-Mar	17								

\* ALPR used to prove false report

## MVPD – VFD Monthly Response Times Report

## June 2024

911/Emergency Desig	gnated Calls - EMS and Fire
Total	16@4:13
Bunker Hill	7@4:39
Piney Point	3@3:51
Hunters Creek	6@3:53
EMS Only	
Total	11@4:12
Bunker Hill	4@5:04
Piney Point	1@2:19
Hunters Creek	6@3:53
Fire Only	
Total	5@4:18
Bunker Hill	3@4:05
Piney Point	2@4:37
Hunters Creek	0
Radio Calls – Fire As	ssist
Total	39@3:58
Bunker Hill	15@2:48
Piney Point	14@3:40
Hunters Creek	10@6:53
Radio Calls – EMS A	ssist

Total	5@4:12
Bunker Hill	1@0:24
Piney Point	2@4:01
Hunters Creek	2@4:22

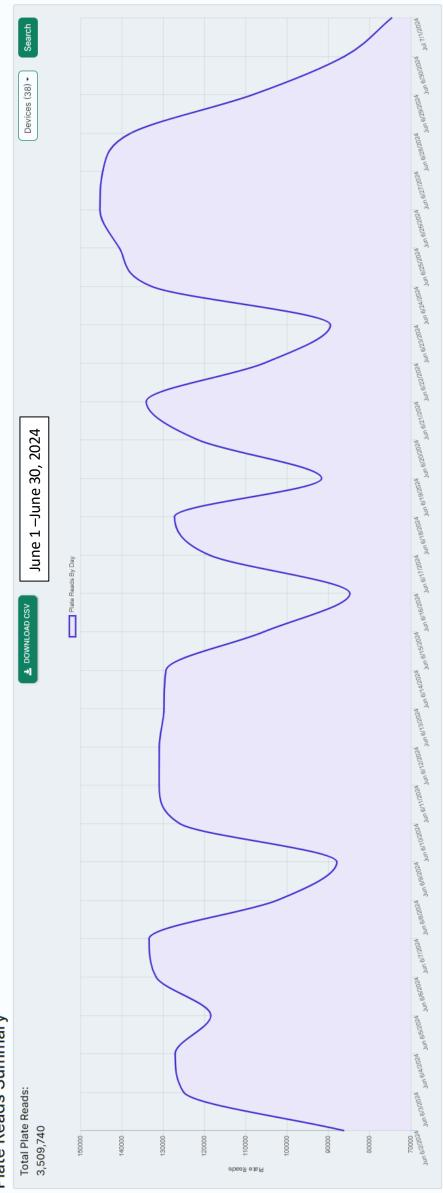


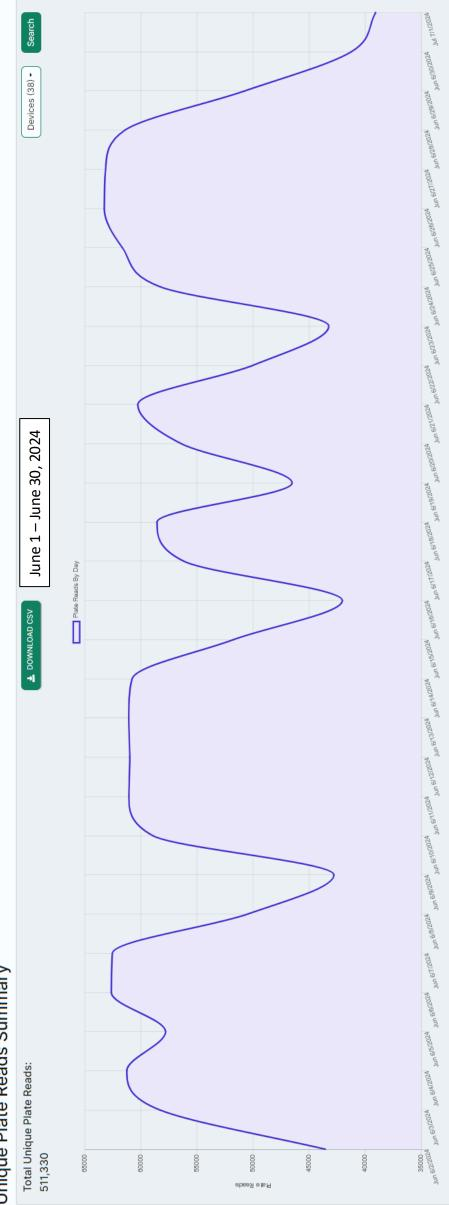
## June 2024 ALPR REPORT

Total Plate Reads, Incl's multiple reads of same plate Number of Unique Plates Read – Total without repeats Number of Hits/Alerts - All 14 possible categories Number of Hits/Alerts of the 6 monitored categories Number of Sex Offender Hits (not monitored live) Summary Report Total Hits-Reads/total vehicles passed by each camera

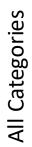
## 2024 ALPR Data Report

## Plate Reads Summary






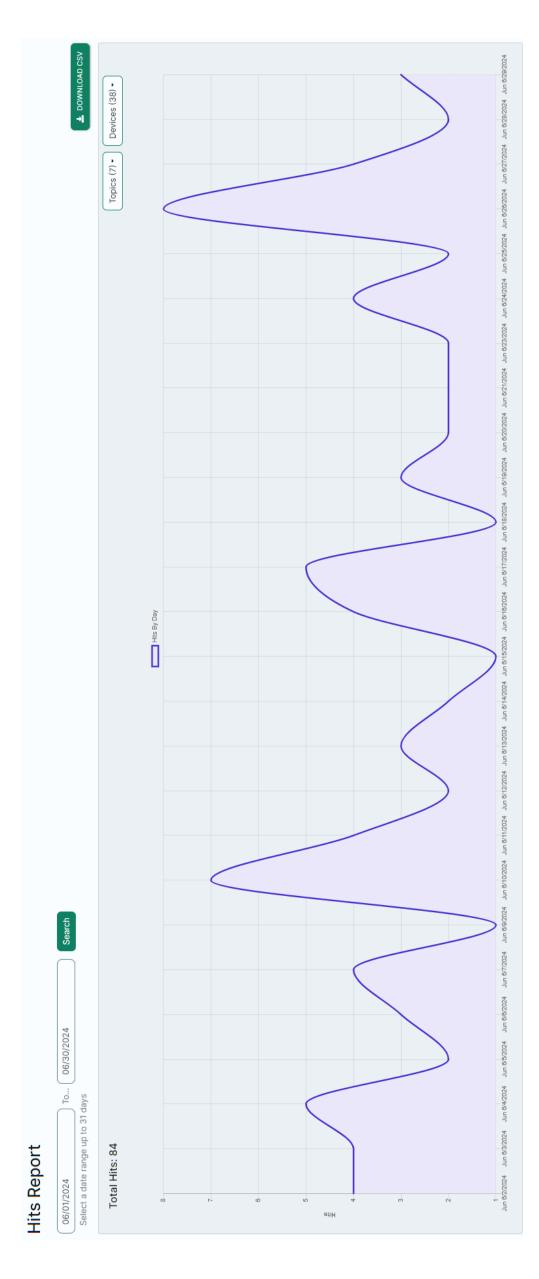
## Unique Plate Reads Summary



## Hits Report





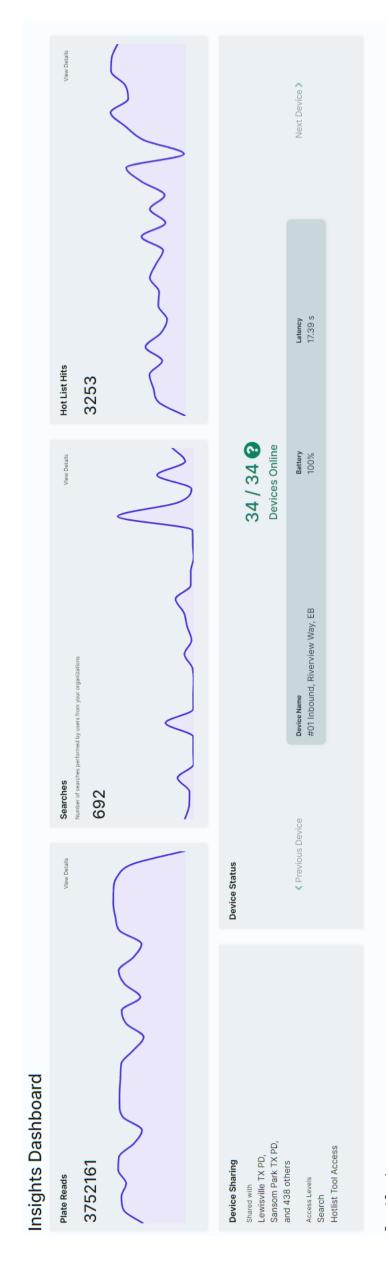


## Sex Offenders





## Summary Report



#1 Gessner S/B at Frostwood	#15 Hunters Creek Drive S/B at I-10	#29 Riverbend Main Entrance	nce
#2 Memorial E/B at Gessner	#16 Memorial W/B at Creekside	#30 Beinhorn E/B at Voss	VILLAGES
<b>#3 NO ALPR - Future Location</b>	#17 Memorial W/B at Voss	<u>#31 Memorial E/B at Tealwood (new)</u>	vood (new)
#4 Memorial N/B at Briar Forrest	#18 Memorial E/B at Voss	#32 Greenbay W/B at Memorial	morial
#5 Bunker Hill S/B at Taylorcrest	#19 S/B Voss at Old Voss Ln 1	#33 Strey N/B at Memorial	
#6 Taylorcrest W/B at Flintdale	#20 S/B Voss at Old Voss Ln 2	Private Systems monitored by MVPD	A by MVPD
#7 Memorial E/B at Briar Forrest	#21 N/B Voss at Magnolia Bend Ln 1	US COINS - I-10 Frontage Road Memorial Manor NA Lindenwood/Memorial	koad enwood/Memorial
#8 2200 S. Piney Point N/B	#22 N/B Voss at Magnolia Bend Ln 2	Greyton Lane NA Calico NA	
#9 N. Piney Point N/B at Memorial	#23 W/B San Felipe at Buffalo Bayou	Windemere NA Mott Lane	
#10 Memorial E/B at San Felipe	#24 N/B Blalock at Memorial	Kensington NA Stillforest NA	Yellow = Bunker Hill
#11 Greenbay E/B Piney Point	#25 N/B Bunker Hill at Memorial	Farnham Park Riverbend NA	Green = Piney Point
#12 Piney Point S/B at Gaylord	#26 S/B Hedwig at Beinhorn	Pinewood NA Hampton Court	Red = Hunters Creek
#13 Gessner N/B at Bayou	#27 Mobile Unit #181	Bridlewood West NA N Kuhlman NA	Blue = MVPD Mobile Durnla = Privataly Ownad Systams
#14 Beinhorn W/B at Pipher	#28 Mobile Speed Trailer/Station	Longwoods NA Memorial City Mall - 22	

## Total 'Plate Reads' by 'Device Name'

Douise Name	Cum of Data Bards
	<b>**</b> Sum of Flate Reads
#22 - NB Voss x Magnolia Bend (Lane 2)	406726
#13 NB Gessner Rd	317276
#08 2200 S Piney Point Rd NB at City Limit	274835
#23 - WB San Felipe x Buffalo Bayou	211281
#20 - SB Voss x Old Voss (Lane 2)	197465
#21 - NB Voss x Magnolia Bend (Lane 1)	177464
#31 EB Memorial Dr near Tealwood	151153
#17 Memorial Dr WB at Voss ðŸ"Œ	137162
#02 Memorial Dr EB at Gessner	130596
#12 Piney Point Dr SB at Gaylord	128367
#04 Memorial Dr NB at Briar Forest ðŸ"Œ	127669
#19 - SB Voss x Old Voss (Lane 1)	121848
#24 - NB Blalock x Memorial	113267
#18 Memorial Dr EB at Voss ðŸ';	103992
#01 Gessner SB at Frostwood Elementary $\delta \ddot{Y}_1^*$	' <sub>i</sub> 102618
#10 On Memorial Dr EB from San Felipe	96686
#14 Beinhorn Rd WB at Pipher	95164
#16 Memorial Dr WB at E Creekside Dr ðŸ';	84286
#05 Bunkerhill Rd SB at Taylorcrest	80308
#06 Taylorcrest Rd WB at Flintdale	70425
#09 N Piney Point Rd at Memorial Dr	62200
#07 Memorial Dr EB at Briar Forest ðŸ';	61855
#28 MVPD Station S/B Memorial Drive	55505
#32 WB Greenbay @ Memorial Dr	54229
#26 - SB Hedwig x Beinhorn	39258
#11 Greenbay St EB at Piney Point Rd	28198
#27 Unit 181 Blalock S/B at Taylorcrest	28142
#30 EB Beinhorn Rd @ Voss Rd	22382
#29 - Riverbend Main Entrance ðŸ"CE	7250
#15 Hunters Creek Dr SB at I-10 $\delta \ddot{ m Y}_{ m i}$	6898
Strey NB at Memorial ðŸ"Œ	5732
#01 Inbound, Riverview Way, EB	5447
#25 - NB Bunker Hill × Memorial ðŸ"CE	2423
#03 Gessener Rd NB at Buffalo Bayou	0
Grand Total	3510419

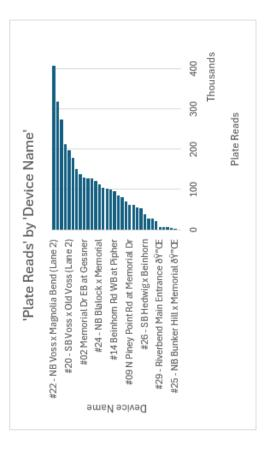


Plate Reads By Location

June 2024

Device Name	↓ Sum of Hits		
#22 - NB Voss x Magnolia Bend (Lane 2)	32	Thits by Device Name	
#13 NB Gessner Rd	17	#22 - NB Voss x Magnolia Bend (Lane 2)	Unique Reads – J.
#20 - SB Voss x Old Voss (Lane 2)	16	#08 2200 S Piney Point Rd NB at City Limit	
#08 2200 S Piney Point Rd NB at City Limit	13	#17 Memorial Dr WB at Voss ðÝ‴Œ	
#21 - NB Voss x Magnolia Bend (Lane 1)	13	# #01 Gessner SB at Frostwood Elementary	Hits- 219
#23 - WB San Felipe x Buffalo Bayou	12	₹ #14 Beinhorn Rd WBat Pipher	
#17 Memorial Dr WB at Voss ðŸ"CE	12	#32 WB Greenbay @ Memorial Dr	
#19 - SB Voss x Old Voss (Lane 1)	11	© #04 Memorial Dr NB at Briar Forest ôY™CE	7 To o lite o d
#26 - SB Hedwig x Beinhorn	10	#27 Unit 181 Blatock S/B at Taytorcrest	/ IUP IILS - 04
#01 Gessner SB at Frostwood Elementary ð <sup></sup> ,	10	#11 Green bay St EB at Piney Point Rd	<ul> <li>Hotlist</li> </ul>
#10 On Memorial Dr EB from San Felipe	6		
#18 Memorial Dr EB at Voss ðŸ';	7	0 5 10 15 20 25 30 35	Stolen Vehicle
#14 Beinhorn Rd WB at Pipher	9	Hits	
#24 - NB Blalock x Memorial	5		<ul> <li>Stolen Plate</li> </ul>
#16 Memorial Dr WB at E Creekside Dr ðŸ';	5		
#32 WB Greenbay @ Memorial Dr	4		
#12 Piney Point Dr SB at Gaylord	4		<ul> <li>Missing</li> </ul>
#07 Memorial Dr EB at Briar Forest ðŸ';	4		
#04 Memorial Dr NB at Briar Forest ðŸ"CE	4		<ul> <li>Amber</li> </ul>
#31 EB Memorial Dr near Tealwood	4		
#02 Memorial Dr EB at Gessner	33		<ul> <li>Priority Kestral</li> </ul>
#27 Unit 181 Blalock S/B at Taylorcrest	2		
#05 Bunkerhill Rd SB at Taylorcrest	2		
#28 MVPD Station S/B Memorial Drive	1		
#11 Greenbay St EB at Piney Point Rd	1		
#09 N Piney Point Rd at Memorial Dr	1		
#06 Taylorcrest Rd WB at Flintdale	1		

## Hits By Camera

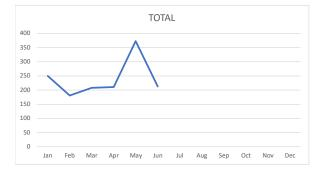
511,330

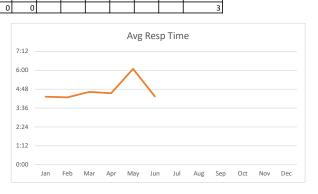
- aining Order



## June 2024 Summary - All Cities

AdvanceAmeBalanceOOO <th>Call/Incident Type/Detail</th> <th>Jan</th> <th>Feb</th> <th>Mar</th> <th>Apr</th> <th>May</th> <th>Jun</th> <th>Jul</th> <th>Aug</th> <th>Sep</th> <th>Oct</th> <th>Nov</th> <th>Dec</th> <th>Total YTD</th> <th>Month</th> <th># of Incidents</th> <th>Avg Resp Time</th>	Call/Incident Type/Detail	Jan	Feb	Mar	Apr	May	Jun	Jul	Aug	Sep	Oct	Nov	Dec	Total YTD	Month	# of Incidents	Avg Resp Time
Along Bite Annol Bite An		250	181	208			213		_					1436	Jan		4:19
Ammal inter000 <th< td=""><td>Abdominal Pain</td><td>0</td><td>1</td><td>1</td><td>2</td><td>4</td><td>3</td><td></td><td></td><td></td><td></td><td></td><td></td><td>11</td><td>Feb</td><td>126</td><td>4:17</td></th<>	Abdominal Pain	0	1	1	2	4	3							11	Feb	126	4:17
Abound AboundableAbou	Allergic Reaction	2	1	2	2	1	1							9	Mar	151	4:38
Akumata Add	Animal Bite	0	0	1	0	0	0							1	Apr	148	4:33
Automate Adv         Adverse Ad	Assult	0	1	1	0	1	1							4	May	279	6:06
Automate Ad-Endering Free       4       2       2       3       0       1<	Automatic Aid	3	2	3	4	1	0							13	Jun	166	4:21
Automate Ad-Instruct Resource         3         1         0         1         2         0         1         0	Automatic Aid- Apartment Fire	13	6	13	10	4	2							48	Jul		
Advancet Ad-Entropment NuC         1         3         1         0         1         0         1         0         1         0         1         0         1         0 </td <td>Automatic Aid- Building Fire</td> <td>4</td> <td>2</td> <td>2</td> <td>3</td> <td>0</td> <td>1</td> <td></td> <td></td> <td></td> <td></td> <td></td> <td></td> <td>12</td> <td>Aug</td> <td></td> <td></td>	Automatic Aid- Building Fire	4	2	2	3	0	1							12	Aug		
Adomate Add SqL and Add Add Add Add Add Add Add Add Add A	Automatic Aid- Elevator Rescue	3	1	1	0	1	2							8	Sep		
Automate Add-high Rise Free         O<	Automatic Aid- Entrapment MVC	1	3	1	0	1	0							6	Oct		
Back Pain       0       0       2       1       1       0       0       1       0       0       2       0       0       0       1       0       0       1       0       0       1       0       0       1       0       0       1       0       0       1       0       0       0       1       0	Automatic Aid- Gas Leak	1	1	2	3	2	0							9	Nov		
Carbon Monoxide Detector: With Symptoms         0         1         0         0         1         1         1         0         0         1         1         0         0         1         1         0         0         1         1         0         0         0         1         0         1         0         1         0         1         0         1         0         1         0         1         0	Automatic Aid- High Rise Fire	0	2	1	0	0	0							3	Dec		
Chrobio Monoxide Detector. No Symptoms         2         3         1         1         8           28         Net: Nat's dar fie Response Tim General Associance Arm         2         1         0         0         1         0         0         1         0         0         1         0         0         1         0         0         1         0         0         1         0         0         1         0         0         1         0         0         1         0         0         1         0         0         1         0	Back Pain					1	1							-		1044	4:42
Cardial-Respiratory Arrest         1         1         0         0         1         0         1         0         1         0         1         0         1         0         1         0 </td <td>Carbon Monoxide Detector With Symptoms</td> <td></td> <td></td> <td></td> <td></td> <td>2</td> <td></td> <td></td> <td></td> <td></td> <td></td> <td></td> <td></td> <td>3</td> <td></td> <td></td> <td></td>	Carbon Monoxide Detector With Symptoms					2								3			
Cenet A molano Gaor         2         1         0         1         0         0         4           Cenet, for the Smell of Natura Gao         2         3         6         2         18         2         4         13           Check, for the Smell of Smake         2         2         2         1         2         5         2         4         13           Check for the Smell of Smake         3         1         4         1         3         4         1         3         4         1         3         4         1         3         4         1         1         2         1	Carbon Monoxide Detector No Symptoms														Note: Na	t'l Std Fire Resp	onse Time: 6:50
Check for the Smell of Snoke         0         1         0         1         0         1         0         2           Check for the Smell of Snoke         2         2         1         2         2         1         2         2         1         1         3         1         4         1         3         4         4         1         3         4         4         1         3         4         4         1         3         4         4         1	Cardiac/Respiratory Arrest														Note: Na	t'l Std Fire EMS	Time: 6:30
Circle furthe Smell of Nature         2         3         6         2         18         2         1         33           Check for the Smell of Smale         3         1         4         1         3         4         1         1         34           Check for the Smell of Smale         0         0         0         0         1         0         1 <th1< td=""><td></td><td></td><td></td><td></td><td></td><td></td><td></td><td></td><td></td><td></td><td></td><td></td><td></td><td></td><td></td><td></td><td></td></th1<>																	
Check for the Small of Smoke         2         2         1         2         2         1	Check for Fire																
Chest Pain         S         1         4         1         3         4         1         3         4         1           Child Lock of a Vohicle Engine and Arunning         0         1         0         0         1         0         1         1           Child Lock of a Vohicle Engine and Arunning         0         1         1         2         0         0         0         4           Diabetic Energency         1         2         2         1         0         1         1         2         2         1         0         1         4           Diabetic Energency         0         0         0         1         1         0         0         1         1         0         2         2           Elevator Fire Not near Structure         0         0         0         1         0         1         0         1         0         1         1         1         2         2         1 </td <td></td>																	
Child Locked in a Vehicle Engine and AC running       0       0       0       1       0       0       1       0       0       1       0       0       1       0       0       1       0       0       0       1       0       0       0       1       0       0       0       1       1       0       0       0       1       1       0       0       1       1       0       0       1       1       0       0       0       1       0       0       0       0       1       0       0       0       1       0       0       0       1       0       0       1       0       <																	
Child Locked in a Vehicle Engine not running       0       1						-											
Choling         n         1         2         0         0         0         4           Dishetic Energeny         1         2         2         1         0         1														_			
Disketic Energency         1         2         2         1         0         1           Opficulty Teresting         9         5         8         12         4         3         0         14           Dumpster Fire Not near Structure         0         0         0         1         0         1         0         2           Electrical Fire         0         0         0         1         0         1         0         2           Electrical Fire         0         0         0         1         0         1         0         2         1         4         4           Electrical Fire         0         0         0         0         1         0         1         0         2           Electrical Fire         0         0         0         0         1         0         1 <th< td=""><td></td><td></td><td></td><td></td><td></td><td>-</td><td></td><td></td><td></td><td></td><td></td><td></td><td></td><td></td><td></td><td></td><td></td></th<>						-											
Difficulty treating       9       5       8       12       4       3       4       41         Dumpter Fire Not new Structure       0       0       0       1       0       1       2         Elexitical Fire       0       0       1       0       1       0       2       2         Elexitical Fire       0       0       0       1       0       1       2       2         Elexitical Fire       0       0       0       1       0       1       2       2         Elexitical Fire       0       0       0       0       1       0       1       2       2         Elexitical Fire       0       0       0       0       0       1       1       1       4       4         Elexitical Fire       0       0       0       0       1       1       1       1       1       1         Fire Alarm Chuch or School       10       6       2       2       1 <td>Choking</td> <td></td>	Choking																
Dumpsfer Fire Not next Structure         0         0         0         1         1         0         2           Eleviator Rescue         1         0         0         1         0         1         0         2         1         0         4           Eleviator Rescue         1         0         0         0         1         0         1         0         2         1         0         4         4           Eleviator Rescue         0         0         0         0         0         0         1         0         1         0         1         1         0         1         1         0         1         1         0         1         1         0         1         0         1         0         1         1         0         1         1         0         1	Diabetic Emergency																
Iterating Fire         0         0         1         0         1         0         2           Etratagment-Non MVC         0         0         1         0         1         0         1         0         2         1         1         0         2         1         1         0         2         1         1         0         2         1         1         0         2         1         1         1         1         1         1         2         2         1         <	· · · ·					4											
Igentation Rescue       1       0       0       2       1       4         Entragment-Non MVC       0       0       0       1       0       2         Exproloms       0       0       0       0       1       0       1         Fall Victim       10       8       13       9       11       8       59         Fire Alarm Susiess       8       6       3       6       9       9       411         Fire Alarm Science       36       28       23       25       7       38       2007         Gas Leak       3       0       5       4       15       1       28       28         M22MAT Emergency       0       0       0       0       1       1       28         Head Troblems       8       6       4       6       5       35         Head Chel Sposure       1       0       0       0       2       3         Head Chel Sposure       1       0       1       2       1       1       4         Injusce Fire       2       0       1       1       2       1       29         Motor Vehicle Collision	Dumpster Fire Not near Structure					1								2			
Entrapment-Non MVC       0       0       0       1       0       1       0       1         Eye Problems       0       0       0       0       0       1       1       1         Ent Problems       8       6       3       6       9       11       8       13       9       14       13         Fire Alarm Business       8       6       3       6       9       9       41         Fire Alarm Revidence       36       28       23       25       57       38       207         Gas Leak       3       0       0       0       0       1       1       28         HAZMAT Emergency       0       0       0       0       1       1       1       1       1         Heart Problems       8       6       4       6       5       33       33       34       33         Heart Problems       8       6       4       6       6       5       33       34       34       4       4       34       34       4       4       34       34       4       4       34       34       4       4       34       34	Electrical Fire													2			
grey Problems       0       0       0       0       1       1       1         fall Victim       10       8       13       9       11       8       59         Fire Alarm Business       8       6       3       4       9       8       441         Fire Alarm Church or School       10       6       3       4       9       8       400         Fire Alarm Residence       36       28       23       25       57       38       207         Gas Leak       3       0       5       4       15       1       228         M2XAXT Emergency       0       0       0       1       1       1       1         Head/Cold Exposure       1       0       0       0       2       3       3         Head/Cold Exposure       1       0       0       0       2       3       229         Motor Vehicle Collision       13       5       1       1       1       1       1         Head/Cold Exposure       1       0       0       1       1       2       1       1       4         Head/Colision       23       15       21														4			
Fail Victim       10       8       13       9       11       8	· · · ·					-								2			
Fire Alarm Business       8       6       3       6       9       9       1       411         Fire Alarm Church or School       10       6       3       4       9       8       400         Fire Alarm Residence       36       28       225       57       38       207         Gas Leak       3       0       5       4       15       1       28         MAZMAT Emergency       0       0       0       0       1       11       11       11         Headache: Stroke symptoms not present       0       0       0       0       0       0       12       33         Hemorrhage/Laceration       1       2       1       1       1       1       7         House Fire       2       0       1       1       6       4       29       3         Metor Vehicle Collision       23       15       21       22       21       24       129         Motor Vehicle Collision with Entrapment       0       0       1       1       2       0       4         Opert/Appliance Fire       1       0       0       0       0       0       1       1       2 </td <td>· ·</td> <td></td>	· ·																
Irre Alarm Church or School       10       6       3       4       9       8       4       40         Fire Alarm Residence       36       28       23       25       57       38       207         Gas Leak       3       0       5       4       15       207         Gas Leak       3       0       5       4       15       28       23       25       57       38       207         HazMAR Timergency       0       0       0       2       0       1       208       33         Headthed Stroke symptoms not present       0       0       2       0       1       2       33         Headthed Stroke symptoms not present       1       0       0       0       2       2       33         Headthed Stroke symptoms not present       1       0       0       0       2       2       33         Headthed Stroke symptoms not present       1       0       0       0       2       2       3         Headthed Stroke symptoms not present       1       0       0       2       3       3       3       3       3       3       4       4       4       4       4 </td <td></td>																	
Fire Alarm Residence       36       28       23       25       57       38       0       207         Gas Leak       3       0       5       4       15       1       28         AZMAT Emergency       0       0       0       0       0       0       1       1       28         Head Ache. Stroke symptoms not present       0       0       0       2       0       1       1       33         Heart Problems       8       6       4       6       6       5       33         Heart Problems       1       2       1       1       1       1       7         House Fire       2       0       1       6       4																	
Gas Leak       3       0       5       4       15       1       28         HAZMAR Emergency       0       0       0       0       0       1       1         Headache-Stroke symptoms not present       0       0       0       2       0       1       1         Headache-Stroke symptoms not present       0       0       0       0       0       2       1         Headache-Stroke symptoms not present       0       0       0       0       0       2       1       1       1       1       1         Headache-Stroke symptoms not present       0       0       0       0       0       2       1       1       1       1       1       1         House Fire       2       0       1       1       1       1       1       1       1       1         Injured Party       4       4       3       4       4       4       4       4       4       4       4       4       4       4       4       4       4       4       4       4       1       1       1       1       1       1       1       1       1       1       1       <																	
HAZMAT Emergency       0       0       0       0       1       1         HeadReberstoke symptoms not present       0       0       0       2       0       1       3         Heat Problems       8       6       4       6       6       5       33         Hemorrhage/Laceration       1       2       1       1       1       7         House Fire       2       0       1       6       4       14         Injured Party       4       4       3       4       1       73         Medical Alarm       6       5       4       2       9       3       23         Motor Vehicle Collision       23       15       21       25       21       24       129         Motor Vehicle Collision with Entrapment       0       0       1       1       2       0       4         Object Down in Roadway       6       1       5       6       17       5       400         OvernAppliance Fire       1       0       0       0       0       7       7         Possible D.O.S.       1       1       2       0       0       41       414       <																	
Headache- Stroke symptoms not present       0       0       0       2       0       1        3         Heat/Coll Kpoure       1       0       0       0       0       2        3         Heat/Coll Kpoure       1       0       0       0       0       0       2        3         Hemorrhage/Laceration       1       2       1 <td></td>																	
Heart Problems       8       6       4       6       6       5       35         Heart/Cold Exposure       1       0       0       0       2       33         Heart/Cold Exposure       1       1       1       1       7         House Fire       2       0       1       1       6       4       4         Injured Party       4       4       4       3       4       4       3       4         Medical Alarm       6       5       4       2       9       3       23         Motor Vehicle Collision       23       15       21       25       21       24       129         Motor Vehicle Collision with Entrapment       0       0       1       1       2       0       40         Object Down In Roadway       6       1       5       6       7       5       40         Over/Appliance Fire       1       0       0       0       0       0       1       1         Over/loss/Poisoning       1       1       2       0       0       1       1         Over/loss/Poisoning       3       0       3       6       41																	
Heat/Cold Exposure       1       0       0       0       0       2       3         Hemorrhage/Laceration       1       2       1       1       1       1       7         House Fire       2       0       1       1       6       4       1														-			
Hemorrhage/Laceration       1       2       1       1       1       1       1       1       1         House Fire       2       0       1       1       6       4       14         Injured Party       4       4       3       4       4       23         Medical Alarm       6       5       4       2       9       3       21       23         Motor Vehicle Collision with Entrapment       0       0       1       1       2       0       44       40         Object Down in Roadway       6       1       5       6       17       5       40       40         Overdose/Poisoning       1       1       2       0       0       40       40         Overdose/Poisoning       1       0       0       0       1       40       67         Pregnancy/ Childbirth       1       0       1       2       0       1       1       7         Powerlines Down Arcing/Burning       3       0       4       4       4       67         Pregnancy/ Childbirth       1       0       0       0       0       1       1         Seizures																	
House Fire       2       0       1       1       6       4       1         Injured Party       4       4       4       3       4       4       23         Medical Alarm       6       5       4       2       9       3       23         Motor Vehicle Collision       23       15       21       25       21       24       24         Motor Vehicle Collision with Entrapment       0       0       1       1       2       0       4         Object Down in Roadway       6       1       5       6       17       5       40         Over/Appliance Fire       1       0       0       0       0       1       2       0       41         Overdiose/Poisoning       1       1       2       0       3       0       7         Possible D.O.S.       1       0       1       2       0       4       4         Powerlines Down Arcin/Burning       3       6       2       3       2       1       1         Seizures       4       2       8       4       2       1       1       1         Seizures       4       1																	
Injured Party       4       4       4       3       4       4       0       23         Medical Alarm       6       5       4       2       9       3       21       23         Motor Vehicle Collision       23       15       21       25       21       24       129         Motor Vehicle Collision with Entrapment       0       0       1       1       2       0       4         Object Down in Roadway       6       1       5       6       17       5       40         Overdose/Poisoning       1       1       2       0       0       7       7         Possible D.O.S.       1       0       1       2       0       0       4         Powerlines Down Arcing/Burning       3       0       3       6       41       14       67         Pregnancy/ Childbirth       1       0       0       0       0       18       21         Service Call Non-emergency       3       6       2       3       2       10       11         Shooting/Stabbing       1       0       0       0       1       14       14       14       14																	
Medical Alarm         6         5         4         2         9         3         29           Motor Vehicle Collision         23         15         21         25         21         24         129           Motor Vehicle Collision with Entrapment         0         0         1         1         2         0         4           Object Down in Roadway         6         1         5         40         11           Overdose/Poisoning         1         1         2         0         40           Overdose/Poisoning         1         1         2         0         0         11           Possible D.O.S.         1         0         1         2         0         0         40           Powerlines Down Arcing/Burning         3         0         3         6         41         14         67           Pregnancy/ Childbirth         1         0         0         0         0         11         12           Seizures         4         2         2         3         2         18           Seizures         4         2         8         4         10         101           Shoting/Stabing         1																	
Motor Vehicle Collision with Entrapment         23         15         21         25         21         24         129           Motor Vehicle Collision with Entrapment         0         0         1         1         2         0         4           Object Down in Roadway         6         1         5         6         17         5         40           Over(Appliance Fire         1         0         0         0         0         7           Possible D.O.S.         1         0         1         2         0         0         40           Powerlines Down Arcing/Burning         3         0         1         2         0         0         44           Pregnancy Childbirth         1         0         0         0         0         4           Psychiatric Emergency         3         6         2         2         3         2         18           Seizures         4         2         8         4         2         1         21           Service Call Non-emergency         14         16         12         15         8         101         113           Smoke in Business         1         0         0         0																	
Notor Vehicle Collision with Entrapment         0         0         1         1         2         0         4           Object Down in Roadway         6         1         5         6         17         5         40           Over(Appliance Fire         1         0         0         0         0         1         1           Overdose/Poisoning         1         1         2         0         3         0         7           Possible D.O.S.         1         0         1         2         0         0         4           Powerlines Down Arcing/Burning         3         0         3         6         41         14         67           Pregnancy/ Childbirth         1         0         0         0         0         1         12           Service Call Non-emergency         14         16         12         15         36         8         101           Shooting/Stabbing         1         0         0         0         2         1         4           Sick Call         21         15         15         19         23         20         113         3           Smoke in Residence         1         0																	
Object Down in Roadway         6         1         5         6         17         5         40           Oven/Appliance Fire         1         0         0         0         0         0         1           Overdose/Poisoning         1         1         2         0         3         0         7           Possible D.O.S.         1         0         1         2         0         0         4           Powerlines Down Arcing/Burning         3         0         3         6         41         14         67           Pregnancy/ Childbirth         1         0         0         0         0         0         1         2           Seizures         3         6         2         2         3         2         18           Seizures         4         2         8         4         2         1         21         23           Shoting/Stabbing         1         0         0         2         1         4         4           Sick Call         21         15         19         23         20         113           Smoke in Residence         1         0         0         0         0																	
Oven/Appliance Fire         1         0         0         0         0         0         1         1           Overdose/Poisoning         1         1         2         0         3         0         7           Possible D.O.S.         1         0         1         2         0         0         4           Powerlines Down Arcing/Burning         3         0         3         6         41         14         67           Pregnancy/ Childbirth         1         0         0         0         0         1         7           Psychiatric Emergency         3         6         2         2         3         2         18           Seizures         4         2         8         4         2         1         21           Service Call Non-emergency         14         16         12         15         36         8         101           Shoke in Business         1         0         0         0         0         13         4           Smoke in Residence         1         0         1         0         1         14         14         19           Transformer Fire         3         0         2 <td>· · · · · · · · · · · · · · · · · · ·</td> <td></td>	· · · · · · · · · · · · · · · · · · ·																
Overdose/Poisoning       1       1       2       0       3       0       7         Possible D.O.S.       1       0       1       2       0       0       4         Powerlines Down Arcing/Burning       3       0       3       6       41       14       67         Pregnancy/ Childbirth       1       0       0       0       0       1       1         Psychiatric Emergency       3       6       2       2       3       2       18         Seizures       4       2       8       4       2       1       21       21         Service Call Non-emergency       14       16       12       15       36       8       1001         Shooting/Stabbing       1       0       0       0       2       1       4         Sick Call       21       15       19       23       20       113       3         Smoke in Business       1       0       0       0       0       1       14       14       19         Transformer Fire       3       0       2       2       11       1       19         Traumatic Injury       1       <																	
Possible D.O.S.       1       0       1       2       0       0       4         Powerlines Down Arcing/Burning       3       0       3       6       41       14       67         Pregnancy/ Childbirth       1       0       0       0       0       1       1         Psychiatric Emergency       3       6       2       2       3       2       1       10       10         Seizures       4       2       8       4       2       1       101       211         Service Call Non-emergency       14       16       12       15       36       8       1011         Shooting/Stabbing       1       0       0       0       2       1       4         Sick Call       21       15       19       23       20       1133         Smoke in Business       1       0       0       0       0       1       4         Stroke       5       1       3       2       3       1       10       11         Image: Call Institution in the instit														7			
Powerlines Down Arcing/Burning       3       0       3       6       41       14       67         Pregnancy/ Childbirth       1       0       0       0       0       0       1         Pregnancy/ Childbirth       1       0       0       0       0       1       1         Pregnancy/ Childbirth       3       6       2       2       3       2       1       18         Seizures       4       2       8       4       2       1       21       13         Service Call Non-emergency       14       16       12       15       36       8       101       101         Shooting/Stabbing       1       0       0       0       2       1       4       4         Sick Call       21       15       19       23       20       113       113         Smoke in Business       1       0       0       0       0       1       14       15         Stroke       5       1       3       2       3       1       15       19         Transformer Fire       3       0       2       2       11       1       19       1																	
Pregnancy/ Childbirth       1       0       0       0       0       0       1       1         Psychiatric Emergency       3       6       2       2       3       2       1       18         Service Call Non-emergency       14       16       12       15       36       8       101         Shooting/Stabbing       1       0       0       2       1       43       43         Sick Call       21       15       19       23       20       113       43         Smoke in Business       1       0       0       0       0       1       44         Stroke       5       1       3       2       3       1       10       11         Trash Fire       0       0       0       1       0		3												67			
Psychiatric Emergency       3       6       2       2       3       2       18         Seizures       4       2       8       4       2       1       21         Service Call Non-emergency       14       16       12       15       36       8       21       21         Shooting/Stabbing       1       0       0       2       1       4       4         Sick Call       21       15       19       23       20       113         Smoke in Business       1       0       0       0       0       0       113         Smoke in Residence       1       0       1       1       0       1       4         Stroke       5       1       3       2       3       1       15         Transformer Fire       3       0       2       1       1       19       11         Traumatic Injury       1       3       1       0       1       10       11         Unconscious Party/Syncope       14       9       7       10       10       11       61         Unknown Medical Emergency       1       2       3       5       1 <td></td>																	
Seizures       4       2       8       4       2       1       1       21         Service Call Non-emergency       14       16       12       15       36       8       1       101         Shooting/Stabbing       1       0       0       0       2       1       10       4         Sick Call       21       15       15       19       23       20       113         Smoke in Business       1       0       0       0       0       0       1       1         Smoke in Residence       1       0       1       1       0       1       4       15         Transformer Fire       3       0       2       2       11       1       4       19         Traumatic Injury       1       3       0       1       0       1       5       1         Unconscious Party/Syncope       14       9       7       10       10       11       5       16         Unknown Medical Emergency       1       2       3       5       1       3       15       15		3				3								18			
Shooting/Stabbing       1       0       0       0       2       1       0       4         Sick Call       21       15       15       19       23       20       113         Smoke in Business       1       0       0       0       0       0       1         Smoke in Residence       1       0       1       1       0       1       4         Stroke       5       1       3       2       3       1       4         Stroke       5       1       3       2       3       1       15         Transformer Fire       3       0       2       2       11       1       19         Trash Fire       0       0       0       1       0       1       5         Unconscious Party/Syncope       14       9       7       10       10       11       61         Unknown Medical Emergency       1       2       3       5       1       3       15		4	2	8	4	2	1										
Sick Call       21       15       15       19       23       20       113         Smoke in Business       1       0       0       0       0       0       1         Smoke in Residence       1       0       1       1       0       1       4         Stroke       5       1       3       2       3       1       4         Stroke       5       1       3       2       3       1       15         Transformer Fire       3       0       2       2       11       1       19         Trash Fire       0       0       0       1       0       1       5         Unconscious Party/Syncope       14       9       7       10       10       11       61         Unknown Medical Emergency       1       2       3       5       1       3       15	Service Call Non-emergency	14	16	12	15	36	8							101			
Smoke in Business         1         0         0         0         0         0         1         1           Smoke in Residence         1         0         1         1         0         1         4           Stroke         5         1         3         2         3         1         4           Stroke         5         1         3         2         3         1         15           Transformer Fire         0         0         0         1         0         19           Trash Fire         0         0         0         1         0         1         1           Unconscious Party/Syncope         14         9         7         10         10         11         61           Unknown Medical Emergency         1         2         3         5         1         3         15	Shooting/Stabbing	1	0	0	0	2	1							4			
Smoke in Residence         1         0         1         1         0         1         1         0         1           Stroke         5         1         3         2         3         1         1         15           Transformer Fire         3         0         2         2         11         1         1         19           Trash Fire         0         0         0         1         0         1         1           Traumatic Injury         1         3         0         1         0         5         5           Unconscious Party/Syncope         14         9         7         10         10         11         661           Unknown Medical Emergency         1         2         3         5         1         3         15														113			
Smoke in Residence         1         0         1         1         0         1         1         0         1           Stroke         5         1         3         2         3         1         1         15           Transformer Fire         3         0         2         2         11         1         1         19           Trash Fire         0         0         0         1         0         1         1           Traumatic Injury         1         3         0         1         0         5         5           Unconscious Party/Syncope         14         9         7         10         10         11         661           Unknown Medical Emergency         1         2         3         5         1         3         15	Smoke in Business	1	0	0	0	0	0							1			
Transformer Fire       3       0       2       2       11       1       1       19         Trash Fire       0       0       0       1       0       1       1       1         Traumatic Injury       1       3       0       1       0       0       5         Unconscious Party/Syncope       14       9       7       10       10       11       61         Unknown Medical Emergency       1       2       3       5       1       3       15		1	0	1	1	0	1							4			
Trash Fire         0         0         0         1         0         1 <th1< td=""><td>Stroke</td><td>5</td><td>1</td><td>3</td><td>2</td><td>3</td><td>1</td><td></td><td></td><td></td><td></td><td></td><td></td><td>15</td><td></td><td></td><td></td></th1<>	Stroke	5	1	3	2	3	1							15			
Traumatic Injury         1         3         0         1         0         0         5           Unconscious Party/Syncope         14         9         7         10         10         11         61           Unknown Medical Emergency         1         2         3         5         1         3         15	Transformer Fire	3	0	2	2	11	1							19			
Unconscious Party/Syncope         14         9         7         10         10         11         61           Unknown Medical Emergency         1         2         3         5         1         3         15	Trash Fire	0	0	0	0	1	0							1			
Unconscious Party/Syncope         14         9         7         10         10         11         61           Unknown Medical Emergency         1         2         3         5         1         3         15		1	3		1	0	0							5			
		14	9	7	10	10	11							61			
				3													
	Vehicle Fire				2		0							13			
Wash Down         1         1         1         0         0         0         3	Wash Down	1	1	1	0	0	0							3			







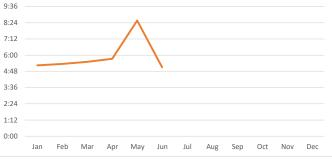
## June 2024 Summary - Bunker Hill

Call/Incident Type/Detail	Jan	Feb	Mar	Apr	May	Jun	Jul	Aug	Sep	Oct	Nov	Dec	Total YTD	Month	# of Incidents	Avg Resp Time
TOTAL	26	25	27	23	60	33							194	Jan	17	5:15
Abdominal Pain	0	0	0	0	0	1							1	Feb	16	5:21
Assult	0	1	0	0	0	0							1	Mar	19	5:30
Back Pain	0	0	0	0	0	1							1	Apr	16	5:44
Carbon Monoxide Detector No Symptoms	0	0	1	0	0	2							3	May	43	8:34
Check for Noxious Odor	1	0	0	0	0	0							1	Jun	26	5:06
Check for the Smell of Natural Gas	2	0	2	0	3	0							7	Jul		
Check for the Smell of Smoke	0	1	1	0	3	1							6	Aug		
Chest Pain	0	0	0	0	1	0							1	Sep		
Child Locked in a Vehicle Engine and AC running	0	0	0	0	1	0							1	Oct		
Diabetic Emergency	0	1	0	0	0	1							2	Nov		
Difficulty Breathing	0	0	2	4	1	0							7	Dec		
Dumpster Fire Not near Structure	0	0	0	0	1	0							1		137	5:55
Electrical Fire	0	0	0	0	1	0							1			
Entrapment- Non MVC	0	0	0	0	1	0							1			
Fall Victim	0	1	4	1	1	1							8			
Fire Alarm Business	0	1	0	0	0	0							1			
Fire Alarm Church or School	3	0	1	0	0	0							4			
Fire Alarm Residence	7	7	4	4	6	11							39			
Gas Leak	0	0	1	0	4	0							5			
Heart Problems	1	0	0	0	1	0							2			
Hemorrhage/Laceration	0	1	1	0	0	0							2			
House Fire	0	0	0	1	0	0							1			
Injured Party	1	0	1	1	2	1							6			
Medical Alarm	0	0	1	1	1	1							4			
Motor Vehicle Collision	2	1	1	2	1	1							8			
Object Down in Roadway	1	0	1	3	4	2							11			
Overdose/Poisoning	0	0	0	0	1	0							1			
Powerlines Down Arcing/Burning	0	0	0	2	11	5							18			
Psychiatric Emergency	0	1	0	0	1	0							2			
Seizures	1	0	0	2	0	1							4			
Service Call Non-emergency	2	5	3	1	9	0							20			
Sick Call	2	2	3	1	2	2							12			
Smoke in Residence	1	0	0	0	0	0							12			
Stroke	0	1	0	0	0	0							1			
Transformer Fire	0	0	0	0	2	0							2			
Unconscious Party/Syncope	1	2	0	0	2	1							6			
Unknown Medical Emergency	0	0	0	0	0	1							1			
Vehicle Fire	1	0	0	0	0	0							1			
Vehicle File	T	U	0	0	0	0										
TOTAL											A١	g Res	sp Time			
70							9:36 -									
60							8:24 -				~					
$\land$							7:12 -									
50											/					
40							6:00 -				/					
							4:48 -					•				
30							3.36 -									



20

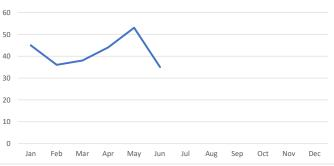
10

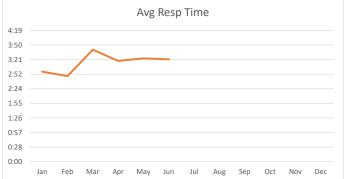




## June 2024 Summary - Hedwig

Call/Incident Type/Detail	Jan	Feb	Mar	Apr	May	Jun	Jul	Aug	Sep	Oct	Nov	Dec	Total YTD	Month	# of Incidents	• •
TOTA		39	47	49	63	39							284	Jan	45	2:58
Abdominal Pain	0	0	0	2	1	1							4	Feb	36	2:49
Allergic Reaction	1	0	1	1	0	0							3	Mar	38	3:41
Animal Bite	0	0	1	0	0	0							1	Apr	44	3:19
Assult	0	0	1	0	0	0							1	May	53	3:24
Back Pain	0	0	1	0	0	0							1	Jun	35	3:22
Carbon Monoxide Detector No Symptoms	0	0	0	0	4	2							6	Jul		
Cardiac/Respiratory Arrest	0	0	0	0	0	1							1	Aug		
Check for the Smell of Natural Gas	0	2	0	1	0	0							3	Sep		
Check for the Smell of Smoke	1	1	0	1	1	1							5	Oct		
Chest Pain	2	1	0	0	2	1							6	Nov		
Choking	0	0	2	0	0	0							2	Dec		
Diabetic Emergency	0	1	2	0	0	0							3		251	3:15
Difficulty Breathing	3	0	2	3	0	1							9			
Dumpster Fire Not near Structure	0	0	0	0	0	1							1			
Elevator Rescue	1	0	0	0	0	0							1			
Eye Problems	0	0	0	0	0	1							1			
Fall Victim	2	3	1	0	1	1							8			
Fire Alarm Business	4	5	3	4	4	- 6							26			
Fire Alarm Church or School	1	3	0	1	4	1							10			
Fire Alarm Residence	1	0	4	5	1	1							10			
Gas Leak	0	0	2	0	4	0							6			
Heart Problems	2	1	0	2	1	1							7			
Heat/Cold Exposure	1	0	0	0	0	0							,			
House Fire	0	0	1	0	1	0							2			
Injured Party	2	0	2	0	0	0							4			
Medical Alarm	1	0	2	0	0	1							4			
Motor Vehicle Collision	7	5	4	5	6	3							30			
	0	0	4	0	1	0							30			
Motor Vehicle Collision with Entrapment	0	1	1	0	3	1							6			
Object Down in Roadway		0	0										1			
Oven/Appliance Fire	1	1	0	0	0	0							2			
Overdose/Poisoning			-	0		-										
Powerlines Down Arcing/Burning	1	0	0	0	9	1							11			
Psychiatric Emergency	2	5	0	0	2	0							9			
Seizures	0	0	2	0	1	0							3			
Service Call Non-emergency	0	1	3	4	6	2							16			
Shooting/Stabbing	1	0	0	0	0	0							1			
Sick Call	4	4	6	12	8	9							43			
Smoke in Business	1	0	0	0	0	0							1			
Smoke in Residence	0	0	1	0	0	0							1			
Stroke	0	0	0	2	0	0							2			
Transformer Fire	0	0	2	1	1	0							4			
Traumatic Injury	0	1	0	0	0	0							1			
Unconscious Party/Syncope	6	1	1	3	1	3							15			
Unknown Medical Emergency	0	1	0	2	0	0							3			
Vehicle Fire	1	2	1	0	0	0							4			
Wash Down	1	2 0	1	0	0	0							2			
	· · · · ·															
ΤΟΤΑ	L										Avg	g Resp	o Time			
60							4:19 —					- 1				
							3:50 —									
50																
							3:21 —									







## June 2024 Summary - Hilshire

Call/Incident Type/Detail	Jan	Feb	Mar	Apr	May	Jun	Jul	Aug	Sep	Oct	Nov	Dec	Total YTD	Month	# of Incidents	Avg Resp Time
TOTAL	4	3	2	7	10	3							29	Jan	3	4:34
Abdominal Pain	0	0	0	0	0	1							1	Feb	3	4:16
Carbon Monoxide Detector No Symptoms	0	0	0	0	3	0							3	Mar	1	4:01
Difficulty Breathing	1	0	0	0	0	0							1	Apr	5	5:01
Fall Victim	1	0	0	0	1	0							2	May	8	7:21
Fire Alarm Business	1	0	0	0	1	0							2	Jun	2	6:12
Fire Alarm Church or School	0	1	0	1	1	1							4	Jul		
Fire Alarm Residence	0	0	0	0	1	0							1	Aug		
Heart Problems	0	1	0	0	0	0							1	Sep		
House Fire	0	0	0	0	1	0							1	Oct		
Injured Party	0	1	0	0	0	0							1	Nov		
Motor Vehicle Collision	0	0	1	0	0	0							1	Dec		
Object Down in Roadway	0	0	0	1	0	0							1		22	5:14
Possible D.O.S.	0	0	0	1	0	0							1			
Seizures	0	0	0	1	0	0							1			
Service Call Non-emergency	0	0	0	1	0	0							1			
Sick Call	0	0	0	0	0	1							1			
Stroke	1	0	0	0	1	0							2			
Traumatic Injury	0	0	0	1	0	0							1			
Unconscious Party/Syncope	0	0	0	1	0	0							1			
Unknown Medical Emergency	0	0	1	0	1	0							2			



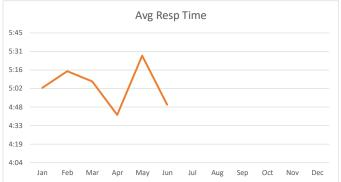




## June 2024 Summary - Hunters Creek

Call/Incident Type/Detail	Jan	Feb	Mar	Apr	May	Jun	Jul	Aug	Sep	Oct	Nov	Dec	Total YTD	Month	# of Incidents	Avg Resp Time
TOTAL	52	33	34	36	98	46							299	Jan	40	5:03
Abdominal Pain	0	0	0	0	1	0							1	Feb	21	5:16
Allergic Reaction	0	0	0	1	1	0							2	Mar	29	5:08
Assault	0	0	0	0	0	1							1	Apr	30	4:42
Back Pain	0	0	0	1	1	0							2	May	75	5:28
Carbon Monoxide Alarm with Symptoms	0	0	0	0	1	0							1	Jun	35	4:50
Carbon Monoxide Detector No Symptoms	0	1	0	1	2	2							6	Jul		
Check a Noxious Odor	1	1	0	0	0	0							2	Aug		
Check for Fire	0	0	1	0	0	0							1	Sep		
Check for the Smell of Natural Gas	0	0	1	1	9	0							11	Oct		
Check for the Smell of Smoke	1	0	0	0	0	0							1	Nov		
Chest Pain	1	0	1	0	0	1							3	Dec		
Child Locked in a Vehicle Engine not running	0	0	0	0	1	0							1		230	5:04
Choking	1	0	0	0	0	0							1			
Diabetic Emergency	1	0	0	1	0	0							2			
Difficulty Breathing	0	2	1	2	0	1							6			
Electrical Fire	0	0	1	0	0	0							1			
Entrapment- Non MVC	0	0	1	0	0	0							1			
Fall Victim	5	2	3	3	4	3							20			
Fire Alarm Business	2	0	0	1	3	1							7			
Fire Alarm Church or School	0	1	0	0	1	0							2			
Fire Alarm Residence	13	13	5	4	33	9							77			
Gas Leak	0	0	0	1	4	0							5			
Headache- Stroke symptoms not present	0	0	0	0	0	1							1			
Heart Problems	1	2	2	0	1	1							7			
Hemorrhage/Laceration	0	0	0	0	1	0							1			
House Fire	0	0	0	0	2	2							4			
Injured Party	1	2	0	1	0	1							5			
Medical Alarm	3	1	0	0	4	0							8			
Motor Vehicle Collision	3	0	2	2	2	9							18			
Motor Vehicle Collision with Entrapment	0	0	1	0	0	0							1			
Object Down in Roadway	1	0	0	1	4	1							7			
Overdose/Poisoning	1	0	1	0	0	0							2			
Possible D.O.S.	0	0	0	1	0	0							1			
Powerlines Down Arcing/Burning	0	0	1	3	8	3							15			
Psychiatric Emergency	0	0	2	1	0	1							4			
Seizures	1	0	1	0	0	0							2			
Service Call Non-emergency	5	5	3	3	7	3							26			
Sick Call	5	0	2	2	2	2							13			
Stroke	1	0	1	0	1	0							3			
Transformer Fire	1	0	0	0	5	1							7			
Traumatic Injury	0	1	0	0	0	0							1			
Unconscious Party/Syncope	4	1	2	3	0	3							13			
Unknown Medical Emergency	0	0	2	2	0	0							4			
Vehicle Fire	0	0	0	1	0	0							1			
Wash Down	0	1	0	0	0	0							1			
WdSII DUWII	U	T	U	0	U	U							1			

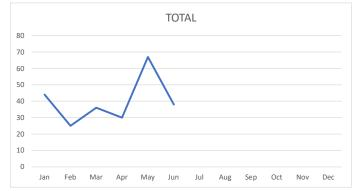






## June 2024 Summary - Piney Point

TOTAL44Abdominal Pain0Allergic Reaction0Assult0Back Pain0Carbon Monoxide Detector No Symptoms0Cardiac/Respiratory Arrest0Check for the Smell of Natural Gas0Chest Pain0Cheid Locked in a Vehicle Engine not running0	25 0 1 0 0 1 1 1 0 0 0 1	36 1 0 1 1 1 0 2 2 2	30 0 0 0 0 0 0 0	67 1 0 1 0 1 0 2	38 0 0 0 0 0 0 0		 		240 2 1	Jan Feb Mar	23 16 29	4:59 4:56 4:47
Allergic Reaction0Assult0Back Pain0Carbon Monoxide Detector No Symptoms0Cardiac/Respiratory Arrest0Check for the Smell of Natural Gas0Chest Pain0	1 0 0 1 1 0 0	0 0 1 1 0 2 2	0 0 0 0 0	0 1 0 1 0	0 0 0 0		 		1		29	
Assult     0       Back Pain     0       Carbon Monoxide Detector No Symptoms     0       Cardiac/Respiratory Arrest     0       Check for the Smell of Natural Gas     0       Chest Pain     0	0 0 1 1 0 0	0 1 1 0 2 2	0 0 0 0 0	1 0 1 0	0 0 0				-	Mar		4:47
Back Pain     0       Carbon Monoxide Detector No Symptoms     0       Cardiac/Respiratory Arrest     0       Check for the Smell of Natural Gas     0       Chest Pain     0	0 0 1 1 0 0	1 1 0 2 2	0 0 0	0 1 0	0				4			
Carbon Monoxide Detector No Symptoms     0       Cardiac/Respiratory Arrest     0       Check for the Smell of Natural Gas     0       Chest Pain     0	0 1 1 0 0	1 0 2 2	0 0 0	1	0				1	Apr	18	4:51
Cardiac/Respiratory Arrest     0       Check for the Smell of Natural Gas     0       Chest Pain     0	1 1 0 0	0 2 2	0 0	0					1	May	47	4:38
Check for the Smell of Natural Gas0Chest Pain0	1 0 0	2	0		0				2	Jun	29	4:42
Chest Pain 0	0	2	-	2	-				1	Jul		
	0			2	1				6	Aug		
Child Locked in a Vehicle Engine not running			0	0	0				2	Sep		
Child Locked in a vehicle Linghe hot running	1	0	0	0	1				1	Oct		
Choking 0	- 1	0	0	0	0				1	Nov		
Difficulty Breathing 2	2	3	0	1	0				8	Dec		
Fall Victim 1	1	4	1	3	1				11		162	4:48
Fire Alarm Business 0	0	0	0	1	0				1			
Fire Alarm Church or School 5	0	1	1	2	4				13			
Fire Alarm Residence 13	7	7	8	11	12				58			
Gas Leak 3	0	0	3	0	0				6			
Headache- Stroke symptoms not present 0	0	0	1	0	0				1			
Heart Problems 0	1	1	1	1	0				4			
Heat/Cold Exposure 0	0	0	0	0	1				1			
Hemorrhage/Laceration 1	0	0	0	0	0				1			
House Fire 0	0	0	0	2	1				3			
Injured Party 0	0	0	1	2	0				3			
Medical Alarm 2	1	1	1	1	0				6			
Motor Vehicle Collision 1	1	2	1	3	1				9			
Motor Vehicle Collision with Entrapment 0	0	0	0	1	0				1			
Object Down in Roadway 3	0	2	1	4	1				11			
Overdose/Poisoning 0	0	0	0	1	0				1			
Possible D.O.S. 1	0	1	0	0	0				2			
Powerlines Down Arcing/Burning 2	0	1	1	9	5				18			
Psychiatric Emergency 0	0	0	1	0	0				1			
Seizures 0	0	0	0	1	0				1			
Service Call Non-emergency 4	4	3	6	9	2				28			
Shooting/Stabbing 0	0	0	0	2	1				3			
Sick Call 2	1	1	2	3	4				13			
Smoke in Residence 0	0	0	0	0	1				1			
Stroke 2	0	2	0	1	0				5			
Transformer Fire 1	0	0	0	2	0				3			
Traumatic Injury 1	0	0	0	0	0				1			
Unconscious Party/Syncope 0	2	0	1	2	1				6			
Unknown Medical Emergency 0	1	0	0	0	1				2			

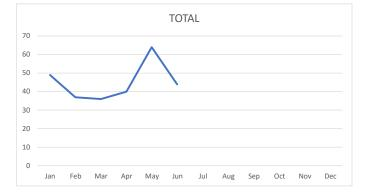


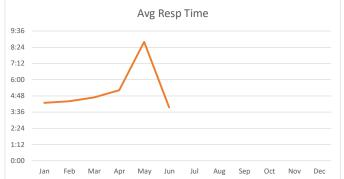




## June 2024 Summary - Spring Valley

Call/Incident Type/Detail	Jan	Feb	Mar	Apr	May	Jun	Jul	Aug	Sep	Oct	Nov	Dec	Total YTD	Month	# of Incidents	Avg Resp Time
TOTAL	49	37	36	40	64	44							270	Jan	46	4:17
Abdominal Pain	0	1	0	0	1	0							2	Feb	34	4:24
Allergic Reaction	1	0	1	0	0	1							3	Mar	35	4:41
Carbon Monoxide Alarm with Symptoms	0	1	0	0	1	0							2	Apr	35	5:13
Carbon Monoxide Detector No Symptoms	2	1	1	0	1	2							7	May	53	8:48
Cardiac/Respiratory Arrest	1	0	0	0	0	0							1	Jun	39	3:57
Check a Noxious Odor	0	0	0	1	0	0							1	Jul		
Check for Fire	0	0	0	0	1	0							1	Aug		
Check for the Smell of Natural Gas	0	0	1	0	4	1							6	Sep		
Check for the Smell of Smoke	0	0	0	0	1	0							1	Oct		
Chest Pain	0	0	1	0	0	2							3	Nov		
Difficulty Breathing	3	1	0	3	2	1							10	Dec		
Elevator Rescue	0	0	0	0	2	1							3		242	5:13
Fall Victim	1	1	1	4	1	2							10			
Fire Alarm Business	1	0	0	0	0	2							3			
Fire Alarm Church or School	0	1	1	1	1	1							5			
Fire Alarm Residence	2	1	2	4	5	5							19			
Gas Leak	0	0	1	0	3	0							4			
HAZMAT Emergency	0	0	0	0	0	1							1			
Headache- Stroke symptoms not present	0	0	0	1	0	0							1			
Heart Problems	4	1	1	3	2	3							14			
Heat/Cold Exposure	0	0	0	0	0	1							1			
Hemorrhage/Laceration	0	1	0	1	0	1							3			
House Fire	2	0	0	0	0	1							3			
Injured Party	0	1	1	0	0	2							4			
Medical Alarm	0	3	0	0	3	0							6			
Motor Vehicle Collision	10	8	11	13	9	9							60			
Motor Vehicle Collision with Entrapment	0	0	0	1	0	0							1			
Object Down in Roadway	1	0	1	0	2	0							4			
Overdose/Poisoning	0	0	1	0	0	0							1			
Powerlines Down Arcing/Burning	0	0	1	0	4	0							5			
Pregnancy/ Childbirth	1	0	0	0	0	0							1			
Psychiatric Emergency	1	0	0	0	0	1							2			
Seizures	2	2	5	1	0	0							10			
Service Call Non-emergency	1	1	0	0	3	1							6			
Sick Call	8	8	3	2	8	2							31			
Smoke in Residence	0	0	0	1	0	0							1			
Stroke	1	0	0	0	0	1							2			
Transformer Fire	1	0	0	1	1	0							3			
Trash Fire	0	0	0	0	1	0							1			
Traumatic Injury	0	1	0	0	0	0							1			
Unconscious Party/Syncope	3	3	3	1	5	2							17			
Unknown Medical Emergency	1	0	0	1	0	1							3			
Vehicle Fire	2	1	0	1	3	0							7			





MAYOR Jim Pappas

## CITY OF HUNTERS CREEK VILLAGE

CITY COUNCIL Stuart Marks Fidel Sapien Linda Knox Chip Cowell Jay Carlton



CITY ADMINISTRATOR Tom Fullen, MPA, CPM

## **Building Official Monthly Report**

Prepared July 16, 2024 for the July 23, 2024 meeting.

Mayor and Council,

Please find attached the Building Officials Monthly Report for June, 2024.

Thank You,

Henry Rivas Building Official

## City of Hunters Creek Village Permit Activity Report (Issued) - 2022

		Building		Elect	rical	Mech & F	Plumbing	Тс	otal	Valuation
	#	\$	# New	#	\$	#	\$	#	\$	\$
Month	Issued	Fees	Res	Issued	Fees	Issued	Fees	Issued	Fees	
January	21	\$28,575	2	29	\$5,735	34	\$7,465	84	\$41,775	\$3,260,398
February	32	\$9,165	0	19	\$4,317	46	\$7,160	97	\$20,642	\$1,410,185
March	47	\$54,321	3	26	\$5,041	44	\$8,270	117	\$67,632	\$7,489,496
April	38	\$22,082	1	21	\$4,235	49	\$8,320	108	\$34,627	\$4,190,733
May	36	\$32,072	1	21	\$4,065	49	\$7,125	106	\$43,262	\$5,335,819
June	30	\$46,204	4	30	\$5,430	44	\$7,190	104	\$58,824	\$9,917,597
July	47	\$35,397	3	20	\$4,025	41	\$7,345	108	\$46,507	\$8,192,246
August	28	\$57,515	3	18	\$3,005	46	\$7,345	92	\$67,865	\$10,031,271
September	32	\$63,269	5	27	\$5,350	38	\$7,540	97	\$76,159	\$12,899
October	27	\$5,040	0	18	\$3,400	39	\$8,330	84	\$16,770	\$1,326,733
November	32	\$28,486	1	17	\$3,520	32	\$5,895	81	\$37,901	\$3,984,972
December	16	\$10,104	0	11	\$2,430	30	\$4,665	57	\$17,199	\$2,064
Total	386	\$392,230	23	257	\$50,553	492	\$86,650	1,135	\$529,163	\$55,154,414

## City of Hunters Creek Village Permit Activity Report (Issued) - 2023

		Building		Elect	rical	Mech & F	Plumbing	Тс	otal	Valuation
	#	\$	# New	#	\$	#	\$	#	\$	\$
Month	Issued	Fees	Res	Issued	Fees	Issued	Fees	Issued	Fees	
January	22	\$31,336	2	13	\$2,780	35	\$5,495	72	\$39,611	\$6,969,090
February	23	\$29,700	1	14	\$2,520	44	\$7,780	81	\$40,000	\$7,321,012
March	19	\$4,366	0	18	\$3,715	46	\$8,083	83	\$16,164	\$1,575,457
April	26	\$19,632	1	19	\$3,215	29	\$5,560	74	\$28,407	\$6,897,879
May	28	\$8,226	0	15	\$2,630	35	\$7,025	78	\$17,881	\$2,530,920
June	39	\$47,189	3	20	\$4,160	45	\$8,530	102	\$59,879	\$11,302,785
July	30	\$5,141	0	18	\$3,425	37	\$7,430	85	\$15,996	\$1,896,376
August	32	\$36,800	3	17	\$3,700	41	\$8,730	90	\$49,230	\$7,393,723
September	22	\$29,508	1	13	\$1,775	40	\$9,230	75	\$40,513	\$7,338,873
October	29	\$12,670	1	23	\$4,410	68	\$9,525	120	\$26,605	\$5,504,250
November	17	\$25,075	4	9	\$1,250	32	\$5,645	58	\$31,970	\$6,358,537
December	21	\$37,461	3	8	\$2,205	19	\$3,820	48	\$43,486	\$6,171,025
Total	308	\$287,105	19	187	\$35,785	471	\$86,853	966	\$409,743	\$71,259,927

## City of Hunters Creek Village Permit Activity Report (Issued) - 2024

		Building		Elect	rical	Mech & F	Plumbing	Тс	otal	Valuation
	#	\$	# New	#	\$	#	\$	#	\$	\$
Month	Issued	Fees	Res	Issued	Fees	Issued	Fees	Issued	Fees	
January	17	\$5,092	0	14	\$2,705	25	\$5,130	56	\$12,928	\$1,374,287
February	32	\$35,182	1	14	\$2,230	26	\$4,970	72	\$42,382	\$5,438,854
March	30	\$18,029	1	12	\$2,105	34	\$7,525	76	\$27,658	\$4,296,108
April	33	\$9,970	0	9	\$1,310	28	\$5,130	70	\$16,415	\$1,091,456
May	29	\$17,966	2	21	\$4,140	35	\$5,935	85	\$28,041	\$4,754,586
June										
July										
August										
September										
October										
November										
December										
Total	141	\$86,239	4	70	\$12,490	148	\$28,690	359	\$127,424	\$16,955,291

City of Hunt	ers Creek Village				
Inspection A	Activity Report - 2023				
	Inspections Performed	Inspections Passed	% Passed	Inspections Failed	% Failed
Month					
January	187	152	81.3%	35	18.7%
February	174	147	84.5%	27	15.5%
March	236	226	95.8%	10	4.2%
April	154	131	85.1%	23	14.9%
May	175	150	85.7%	25	14.3%
June	175	154	88.0%	21	12.0%
July	246	199	80.9%	47	19.1%
August	250	213	85.2%	37	14.8%
September	219	192	87.7%	27	12.3%
October	178	150	84.3%	28	15.7%
November	152	132	86.8%	20	13.2%
December	157	144	I.	13	8.3%
Total	2303	1990	86.4%	313	13.6%
City of Hunt	ers Creek Village		l		I
•	Activity Report - 2024				
	Inspections Performed	Inspections Passed	% Passed	Inspections Failed	% Failed
Month					
January	136	114	83.8%	22	16.2%
, February	179	163	91.1%	16	8.9%
, March	149	128	85.9%		0.0%
April	151	134	88.7%	17	11.3%
May	100	79	79.0%	21	21.0%
June	148	131	88.5%	17	11.5%
July			#DIV/0!		#DIV/0!
August			#DIV/0!		#DIV/0!
September			#DIV/0!		#DIV/0!
October			#DIV/0!		#DIV/0!
November			#DIV/0!		#DIV/0!
December			#DIV/0!		#DIV/0!
	] [		π <b>υ</b> ιν/υ:		
Total	062	749	06 00/	0.2	10.00/
Total	863	749	86.8%	93	10.8%

## **Inspections with Odometer Readings, by Inspector and Vehicle**

Date Range (inclusive): Inspection Department: Sat Jun 01 2024 to Sun Jun 30 2024 Building Permit Inspections

	sulting, In							
		Address	Insp Type	Date	Reinsp?	Reinsp Fee?	Result	Correction Notes
/ehicle ID		005		0/4/04	1	N.L -	Dese	
	202300987	FLEETWAY DR	E Rough	6/4/24		No	Pass	
	202400102	736 Voss Road	Shower Pan	6/4/24		No	Pass	
	202400263	10818 ROARING BROOK LN	F Final	6/4/24		No	Pass	
	202400308	720 Kuhlman Rd	F Final	6/4/24		No	Pass	
	202400333	869 Country Lane	F Post Hole	6/4/24		No	Pass	
	202400338	522 Hunters Park Lane	F Final	6/4/24		Yes	NC	Disapproved - Fence is not complete.
	202400350	825 Saddlewood Ln	M Rough	6/4/24		No	Pass	
	202300611	303 Teakwood Lane	F Final	6/5/24		No	Pass	
	202300986	205 FLEETWAY DR	Frame	6/5/24		No	Pass	
	202400017	323 Hunters Trail Street	P TO/Rough	6/5/24		Yes	PPass	
	202400084	911 OAK VALLEY DR	E Final	6/5/24		No	Pass	
	202400220	1000 River Bend Drive	P TO/Rough	6/5/24		No	Pass	
	202300660	906 BOROS DR	P Final	6/6/24		No	Pass	
	202300931	307 Hunters Trail St	H-Strap	6/6/24		No	Pass	
	202300932	311 Hunters Trail St	H-Strap	6/6/24		No	Pass	
	202400323	7 Inwood Oaks Dr	P Final	6/6/24		No	Pass	
	202400113	726 Country Ln	Gas Test	6/7/24		No	Pass	
	202400113	726 Country Ln	P TO/Rough	6/7/24		No	Pass	

202400113	726 Country Ln	Shower Pan	6/7/24		No	Pass	
202400236	674 SHARTLE CIR	F Final	6/7/24		No	Pass	
202400331	10618 Fairlane Drive	YD Trench	6/7/24		No	Pass	
202400344	10935 Wickwild Street	F Post Hole	6/7/24		No	Pass	
202400364	10935 WICKWILD ST	F Post Hole	6/7/24		No	Pass	
202300685	713 Camelot Lane	P Final	6/10/24		Yes	NC	Disapproved - Water heaters not operating
202300810	206 Voss Road	H-Strap	6/10/24		No	Pass	
202300810	206 Voss Road	Frame	6/10/24		No	Pass	
202300887	10420 Memorial Drive	M Final	6/10/24		No	Pass	
202400140	1107 River Glyn Dr	DW Steel	6/10/24	Y	No	Pass	[ Entered 3/6/2024 by BBG ]: Partial Pass.
202400205	8315 Hunters Creek Dr	YD Trench	6/10/24		Yes	PPass	Partial Pass - Partial pass pending tie-in at storm sewer inlet
202200610	720 Kuhlman Rd	W Found	6/10/24		No	Pass	
202300457	714 HUNTERS GROVE LN	Shower Pan	6/11/24		No	Pass	
202400172	625 Wellesley Drive	P Deck S	6/11/24		No	Pass	
202400245	10420 Memorial Drive	I Trench	6/11/24		No	Pass	
202400245	10420 Memorial Drive	I Final	6/11/24		No	Pass	
202400318	525 Trails End St	E TCI	6/11/24		No	Pass	
202400352	10810 Timberglen Dr	P UnderG	6/11/24		No	Pass	
202300685	713 Camelot Lane	P Final	6/11/24	Y	No	Pass	
202300560	10420 Memorial Drive	E Final	6/12/24		Yes	NC	Disapproved - No GFI at island. Circuit in dining room wired incorrect hot ground reversed. GFI 38

							outlet and study powder will not reset.
20230086	9 8423 Hunters Creek Dr	E TCI	6/12/24		No	Pass	
20240031	5 674 SHARTLE CIR	DW Steel	6/12/24		No	Pass	
20240032	1 10610 N Evers Park Drive	F Post Hole	6/12/24	Y	No	Pass	[ Entered 5/30/2024 by BBG ]: One Side Only
20240037	6 8403 Hunters Creek Dr	P UnderG	6/12/24		No	Pass	
20230066	7 713 Camelot Lane	E Final	6/13/24		No	Pass	
20230091	6 713 Camelot Lane	M Final	6/13/24		No	Pass	
20240016	0 819 Wade Hampton Dr	Bld-Final	6/13/24		No	Pass	
20240024	6 819 Wade Hampton Dr	P Final	6/13/24		No	Pass	
20240028	6 323 Hunters Trail Street	E Rough	6/13/24		No	Pass	
20240033	3 869 Country Lane	F Final	6/13/24		No	Pass	
20240037	0 5 Shannon Circle	E Rough	6/13/24		Yes	NC	Disapproved - Wiring and complete. Switch legs not installed for lights.
20240010	9 8403 Hunters Creek Drive	Foundation	6/13/24	Y	No	Pass	
20220091	7 1107 River Glyn Dr	Gas Test	6/13/24		No	Pass	
20220105	0 844 KUHLMAN RD	E TCI	6/14/24		No	Pass	
20230051	9 10420 Memorial Drive	P Final	6/14/24		No	Pass	
20230078	5 10420 Memorial Drive	M Final	6/14/24		No	Pass	
20240030	3 903 Tarrington Court	M Final	6/14/24		Yes	NC	Disapproved - Not Home
20240038	1 842 Country Ln	P Final	6/14/24		No	Pass	
20230056		E Final	6/14/24	Y	No	Pass	[ Entered 6/12/2024 by BBG ]: Disapproved - No GFI at

							island. Circuit in dining room wired incorrect hot ground reversed. GFI outlet and study powder will not reset.
20240036	7 509 LINDENWOOD DR	M Final	6/14/24		No	Pass	
20230044	0 10420 Memorial Drive	YD Final	6/17/24		No	Pass	
20230066	0 906 BOROS DR	Gas Test	6/17/24		No	Pass	
20240020	9 10420 Memorial Drive	DW Final	6/17/24		No	Pass	
2024002	4 713 Camelot Lane	DW Final	6/17/24		No	Pass	
20240022	7 8315 Hunters Creek Dr	DW Steel	6/17/24		No	Pass	
20240036	3 713 Camelot Lane	Gas Test	6/17/24		No	NC	Disapproved - No pressure on gauge
20240035	9 713 Camelot Lane	E Underg	6/17/24		No	Pass	
20240035	9 713 Camelot Lane	E Rough	6/17/24		No	Pass	
20240036	6 221 BRYN MAWR CIR	Gas Test	6/17/24		No	Pass	
20240037	<sup>75</sup> 10537 Gawain Ln	Re-Roof	6/17/24		No	Pass	
20240037	78 519 Hunterwood Dr	P UnderG	6/17/24		No	Pass	
20240006	0 205 FLEETWAY DR	P UnderG	6/17/24	Y	No	Pass	
20240029	8 210 Glenville Court	Foundation	6/18/24		No	Pass	
20240035	3 10703 TARRINGTON DR	P UnderG	6/18/24		No	Pass	
20240035	3 10703 TARRINGTON DR	Gas Test	6/18/24		No	Pass	
20240035	3 10703 TARRINGTON DR	P TO/Rough	6/18/24		No	Pass	
20240037	3 439 Thamer Lane	P Steel/Piping	6/18/24		No	Pass	10

	202400393	282 BRYN MAWR CIR	ET-Pole	6/18/24		No	Pass	
	202400377	726 Country Ln	M Rough	6/19/24		No	Pass	
		702 Country Ln		6/19/24		No	Pass	
		702 Country Ln	-	6/19/24		No	Pass	
		702 Country Ln		6/19/24		No	Pass	
		702 Country Ln		6/19/24		No	Pass	
	202400397		E Rough	6/19/24		No	Pass	
	202400288	10619 TARLETON DR	Foundation	6/19/24		Yes	NC	Disapproved- No foundation work visible at this address
	202300717	906 BOROS DR	E Final	6/20/24		Yes	NC	Disapproved - Call Beth GFI wired incorrectly. Label breaker panel.
	202400165	844 KUHLMAN RD	P Layout	6/20/24		No	Pass	
	202400241	11007 Hedwig Green	M Rough	6/20/24		No	Pass	
	202200761	771 Kuhlman Rd	Bld-Final	6/20/24	Y	No	NC	Fail; Tree must be 5 inch caliper or larger. [Entered 5/2/2024 by henry ]: Fail; 1. Need another tree in front only 2 trees 2. Protect chimney caps from erosion. [Entered 4/26/2024 by henry ]: 1. Roof
								shingles missing on front entry gable and rear patio. 2. Hole on exterior garage wall.
	I	I	I	I				41 <sup>-</sup>

							<ol> <li>Improper yard grading on right.</li> <li>Paint all fire place vent caps.</li> <li>Opening on rear chimney brick.</li> <li>Missing light cover on bay window over arage.</li> <li>Rear left sdide room locked.</li> <li>Not ready; Punch house.</li> </ol>
202400288	10619 TARLETON DR	Foundation	6/20/24	Y	No	Pass	[ Entered 6/19/2024 by BBG ]: Disapproved- No foundation work visible at this address
202400370	5 Shannon Circle	E Rough	6/21/24	Y	No	Pass	[ Entered 6/13/2024 by BBG ]: Disapproved - Wiring and complete. Switch legs not installed for lights.
202400403	750 E CREEKSIDE DR	ET-Pole	6/21/24		No	Pass	
 202400407	728 KUHLMAN RD	E Rough	6/21/24		No	Pass	
202300717	906 BOROS DR	E Final	6/21/24	Y	No	Pass	
202300618	8315 Hunters Creek Dr	P Final	6/24/24		Yes	NC	Disapproved - Water heater on West side is not operational. No hot water at kitchen sink, off?
202300986	205 FLEETWAY DR	Insulation	6/24/24		No	Pass	
202400181	8 Pinewood Circle	E Final	6/24/24		No	Pass	

202400253	10810 Timberglen Dr	Foundation	6/24/24		Yes	NC	Disapproved- Structural plans call for void boxes. There are no void boxes present.
	10814 Roaring Brook Lane	Re-Roof	6/24/24		No	Pass	
	844 KUHLMAN RD	P Sewer	6/25/24		No	Pass	
	8315 Hunters Creek Dr	M Hood V	6/25/24		No	Pass	
	8315 Hunters Creek Dr	M Final	6/25/24		No	Pass	
202300831	551 Three Corners Dr	P Final	6/25/24		No	Pass	
202300831	551 Three Corners Dr	P GL & GT	6/25/24		No	Pass	
	720 Kuhlman Rd	P UnderG	6/25/24		No	Pass	
	720 Kuhlman Rd	P GL & GT	6/25/24		No	Pass	
	720 Kuhlman Rd	P Deck S	6/25/24	Y	No	Pass	[ Entered 4/17/2024 by BBG ]: Disapproved- Work has not been started for pool deck
202400409	726 Country Ln	E Rough	6/25/24		No	Pass	
	8423 Hunters Creek Dr	Gas Test	6/26/24		No	Pass	
	418 Thamer Circle	Insulation	6/26/24		Yes	NC	Disapproved- No access to occupied home. (Contractor) will be rescheduling for tomorrow.
	713 Camelot Lane	P Deck S	6/26/24		No	Pass	
202400361	10607 TARRINGTON DR	M Rough	6/27/24		No	Pass	
	5 Shannon Circle	E Underg	6/27/24		No	Pass	
	27 Willowron Dr	P Sewer	6/27/24		No	Pass	
	27 Willowron Dr	P Final	6/27/24		No	Pass	

20		10610 N Evers Park Drive	P Steel/Piping	6/27/24		No	Pass	
20		731 Storywood Drive	E Underg	6/27/24		No	Pass	
20		731 Storywood Drive	TCI	6/27/24		No	Pass	
20	2400398	10607 Tarrington Drive	P TO/Rough	6/27/24		No	Pass	
20		771 Kuhlman Rd	P Layout	6/27/24		No	Pass	
20		8315 Hunters Creek Dr	P Final	6/27/24	Y	No	Pass	[ Entered 6/24/2024 by BBG ]: Disapproved - Water heater on West side is not operational. No hot water at kitchen sink, off?
20	2300516	8315 Hunters Creek Dr	E Final	6/28/24		No	Pass	
20		714 HUNTERS GROVE LN	E Underg	6/28/24		No	Pass	
20	2300985	714 HUNTERS GROVE LN	E TCI	6/28/24		No	Pass	
20		8315 Hunters Creek Dr	TCI	6/28/24		No	Pass	
20		8315 Hunters Creek Dr	Gas Test	6/28/24		No	Pass	
20		10935 Wickwild Street	F Final	6/28/24		No	Pass	
20		8315 Hunters Creek Dr	YD Trench	6/28/24	Y	No	Pass	[ Entered 6/10/2024 by BBG ]: Partial Pass - Partial pass pending tie-in at storm sewer inlet
20		418 Thamer Circle	Insulation	6/28/24	Y	No	Pass	[ Entered 6/26/2024 by BBG ]: Disapproved- No access to occupied home. (Contractor) will be rescheduling for tomorrow.

Inspections	Begir	n Odometer	End Odome	eter	Miles	Avg Mil	es per lı	nspection
127					0	0.0		
lenry Rivas dometer Pe ehicle ID:		/) Address	Insp Type	Date	Reins	p? Reins Fee?	-	t Correction Notes
202	2400136	7 Long Timbers	E Underg	6/12/24		No	Pass	
202	2400136	7 Long Timbers Trail	E Rough	6/12/24		No	Pass	Contractor to provide letter t Building Official.
202	2200525	811 Creek Wood Way	Bld-Final	6/12/24	Y	No	Pass	[ Entered 3/22/2024 by henry ]: Fail; 1. Handrail shall be continous on a least one side of the stairs fo the entire length. 2. Final gradin is not complete on rear and lef side of home. 3. Garage doo shall be self closing. 4. Light fixture in upstairs middle both is hanging by the electrical wires 5. Air duct in mech. closet of the left side of the house is no properly fastened to plenum. 6. Restricted a flow on air ducts in 3rd level attic. 7. Door locked on 3rd level unable to

202400224	1000 River	E Dough	6/14/24		No	Pass	
 202400221	Bend Drive	E Rough	6/14/24				
202400346	659 Shartle Circle	Foundation	6/14/24		No	Pass	
202400346	659 Shartle Circle	Bld-Final	6/14/24		No	Pass	
202400363	713 Camelot Lane	VCBK	6/18/24		No	Pass	
202400363	713 Camelot Lane	P-Trap	6/18/24		No	Pass	
202400363	713 Camelot Lane	Gas Test	6/18/24	Y	No	Pass	[ Entered 6/17/2024 by BBG ]: Disapproved - No pressure on gauge
202300439	10420 Memorial Drive	Bld-Final	6/19/24		No	NC	<ol> <li>Incorrect handrail size.</li> <li>Missing handrails and guardrails on rear staircase</li> <li>Missing all return filters</li> <li>Unsecured floor outlet in livingroom</li> <li>Drainage grates on left side covers oerwith sod.</li> <li>Missing 2 trees.</li> <li>Missing 2 trees.</li> <li>Missing 2 trees.</li> <li>Missing permanent address</li> <li>Incorrect drainage grading on right side of driveway</li> <li>Contractor will be required to provide a letter on letter head addressing post hole depths and ssume responsibility.</li> </ol>
202300649	713 Camelot Lane	Bld-Final	6/20/24		No	PPass	OK for Temp CO.
							46

							Partial Pass 1. Remove Tpole 2. Open wries in foyer. 3. Finsih grading on lefft & rear yard 4. Missing landings on rear exit door.
202400337	4 Sleepy Oaks Circle	P GL & GT	6/21/24		No	Pass	
202300614	906 BOROS DR	Bld-Final	6/25/24		No	NC	Fail; 1. Missing smoke detectors in Master bedroom 2. Missing safety devices on openings that lead to pool area. 3. Missing air register in pool house.
202300826	906 BOROS DR	M Final	6/25/24		No	Pass	
202300826	906 BOROS DR	M Hood V	6/25/24	Y	No	Pass	[ Entered 10/19/2023 by henry ]: Fail; Not ready; Surface mount equipment.
202400226	10420 Memorial Drive	F Post Hole	6/25/24		No	Pass	Pass via responsibility letter.
202400226	10420 Memorial Drive	F Final	6/25/24		No	Pass	
202300439	10420 Memorial Drive	Bld-Final	6/25/24	Y	No	NC	Fail; 1. Incorrect handrail cross section size. [ Entered 6/19/2024 by henry ]: 1. Incorrect handrail size. 2. Missing handrails and <b>47</b>

21					0	0.0		
Inspection	s Begir	n Odometer	End Odome		Miles		es per lr	nspection
2	202400253	10810 Timberglen Dr	Foundation	6/28/24	Y	No	Pass	[ Entered 6/24/2024 by BBG ]: Disapproved- Structural plans call for void boxes. There are no void boxes present.
		1107 River Glyn Dr	F Post Hole			No	Pass	
		731 Storywood Drive	FD Steel	6/26/24		No	Pass	
								rear staircase 3. Missing all return filters 4. Unsecured floor outlet in livingroom 5. Drainage grates on left side covers oerwith sod. 6. Missing 2 trees. 7. Missing permanent address 8. Incorrect drainage grading on right side of driveway 9. Contractor will be required to provide a letter on letter head addressing post hole depths and ssume responsibility.

Copyright © 2024 CityView. All rights reserved. BuildingDepartment.com and BluePrince are trademarks of Harris Computer.

## CITY OF HUNTERS CREEK VILLAGE ENGINEER'S REPORT

Prepared July 17<sup>th</sup> for the July 23<sup>rd</sup> agenda

#### A. Shasta/Pineland/Lindenwood Reconstruction

- 1. As a result of the Hurricane, we moved the bid date to July 30<sup>th</sup>. We had the pre-bid meeting scheduled for Tuesday, the day after the Hurricane. No bidders attended. Additionally, we spoke with several bidders who had not had the time to prepare a bid as a result of the Hurricane. So, we felt that moving the bid date to a later time would be the best time.
- 2. Engineers opinion of cost is \$1.9M (includes Memorial Drive Repairs).

#### **B.** Dodson Easement and Ditch work

- 1. Design is complete. We will include this into the Shasta/Lindenwood bid as a deductive alternate to obtain a price. Project cost would be less if the developer of the lot performed the work after the house was demolished.
- 2. Easement still needs to be negotiated and obtained regardless of who does the work.

#### CITY OF HUNTERS CREEK VILLAGE, TEXAS MINUTES OF THE REGULAR CITY COUNCIL MEETING June 25, 2024

The City Council of the City of Hunters Creek Village, Texas held a regular meeting on Tuesday, June 25, 2024, at 6:00 p.m., at #1 Hunters Creek Place, Hunters Creek Village, Texas. Members of the public were invited to attend the meeting in person.

Mayor:	Jim Pappas
Councilmembers:	Stuart Marks Linda Knox Chip Cowell Jay Carlton
City Administrator: Building Official: City Attorney: Assistant to the City Secretary:	Tom Fullen Henry Rivas Tim Kirwin Jessica Pierce

A. Call to order and the roll of elected and appointed officers will be taken.

With a quorum of the Council Members present, Mayor Pappas called the meeting to order at 6:01 p.m.

- B. Ed Holland led the Pledge of Allegiance followed by a prayer by Mayor Pappas.
- C. <u>PUBLIC COMMENTS</u> At this time, any person with city-related business may speak to the Council. In compliance with the Texas Open Meetings Act, if a member of the public comments or inquiries about a subject that is not specifically identified on the agenda, a member of council or a staff member may only respond by giving a statement of specific factual information or by reciting existing policy. The City Council may not deliberate or vote on the matter.

No Comments.

E. <u>REPORTS</u>

Present:

- 1. City Treasurer Monthly Report Tom Fullen, City Administrator, presented this report.
- 2. Police Commissioner Monthly Report Steve Reichek, Police Commissioner, and Ray Schultz, Police Chief, presented this report.
- 3. Fire Commissioner Monthly Report **Rob Adams, Fire Commissioner,** and Howard Miller, Fire Chief, presented this report.

- 4. Building Official Monthly Report Henry Rivas, City Building Official, presented this report.
- 5. City Engineer Monthly Report **Tom Fullen, City Administrator, presented this report.**
- 6. City Administrator Report **No Report.**
- 7. Mayor and Council Reports and Comments **No Report.**
- F. <u>CONSENT AGENDA</u> The following items are considered routine by the City Council and will be enacted by one motion. There will not be a separate discussion on these items unless a Councilmember requests, in which event, the item will be removed from the general order of business and considered in its normal sequence on the agenda.
  - 1. Approval of the Minutes of the Regular Meeting on May 28, 2024.
  - 2. Approval of the Minutes of the Emergency Meeting on May 22, 2024.
  - 3. Approval of the Cash Disbursement Journal for May 2024.
  - 4. Approval of the 1st Quarterly Investment Report for FY2024.
  - 5. Approval of an invoice from Cameron Builders, Inc. for emergency hvac work at City Hall.

Councilmember Cowell made a motion to approve the Consent Agenda. Councilmember Knox seconded the motion, and the motion was carried unanimously.

#### G. <u>REGULAR AGENDA</u>

1. Discussion and possible action to approve the proposed Memorial Village Police Departments FY2025 Budget.

#### Item take out of order.

Councilmember Marks made a motion to approve the proposed Memorial Village Police Departments FY2025 Budget. Councilmember Knox seconded the motion, and the motion was carried unanimously.

2. Discussion and possible action to approve the proposed Village Fire Department FY2025 Budget.

#### Item take out of order.

Councilmember Carlton made a motion to approve the proposed Village Fire Department FY2025 Budget. Councilmember Knox seconded the motion, and the motion was carried unanimously.

3. Discussion and possible action to approve the Village Fire Department FY2023 Audit.

Councilmember Carlton made a motion to approve the Village Fire Department FY2023 Audit. Councilmember Cowell seconded the motion, and the motion was carried unanimously.

4. Discussion and possible action to approve the Village Fire Department retention of the FY2023 Budget surplus in the amount of \$238,054 to be placed in the Capital Replacement Fund.

Councilmember Carlton made a motion to approve the Village Fire Department retention of the FY2023 Budget surplus in the amount of \$238,054 to be placed in the Capital Replacement Fund. Councilmember Marks seconded the motion, and the motion was carried unanimously.

5. Discussion and possible action to approve the Village Fire Department retention of the FY2025 EMS Revenue to be placed in the Capital Replacement Fund.

Councilmember Carlton made a motion to approve the Village Fire Department retention of the FY2025 EMS Revenue to be placed in the Capital Replacement Fund. Councilmember Knox seconded the motion, and the motion was carried unanimously.

6. Discussion and possible action to elect a Mayor Pro Tem.

Item take out of order.

Councilmember Knox made a motion to table the election of a Mayor Pro Tem. Councilmember Cowell seconded the motion, and the motion was carried unanimously.

7. Discussion and possible action to appoint a Hunters Creek representative to be the point of contact for meetings with the Harris County Flood Control District.

Councilmember Cowell made a motion to table the appointment of a Hunters Creek representative for the point of contact for meetings with the Harris County Flood Control District. Councilmember Carlton seconded the motion, and the motion was carried unanimously. 8. Discussion and possible action to approve the Cyber Fund Interlocal Agreement with TML for Cyber Liability and Data Breach Response Coverage and ratify submission thereof.

Councilmember Marks made a motion to approve the Cyber Fund Interlocal Agreement with TML for Cyber Liability and Data Breach Response Coverage and ratify submission thereof. Councilmember Carlton seconded the motion, and the motion was carried unanimously.

9. Discussion and possible action to increase the Municipal Court Judges compensation to \$450.00 per docket.

Councilmember Cowell made a motion to approve an increase to the Municipal Court Judges compensation to \$450.00 per docket. Councilmember Marks seconded the motion, and the motion was carried unanimously.

10. Discussion and possible action to approve an ordinance amending the code of ordinances of the City Council of City of Hunters Creek Village, Texas by amending Chapter 40, amended rules and regulations related to Bicycles, Electric Riding Toys and Small Motor Vehicles; providing for penalty; and providing for severability.

Councilmember Cowell made a motion to approve an ordinance amending the code of ordinances of the City Council of City of Hunters Creek Village, Texas by amending Chapter 40, amended rules and regulations related to Bicycles, Electric Riding Toys and Small Motor Vehicles; providing for penalty; and providing for severability. Councilmember Carlton seconded the motion, and the motion was carried unanimously.

11. Discussion and possible action to approve a proposal from Van Sant Landscaping in the amount of \$14,938.00 for work along Memorial Drive.

Councilmember Cowell made a motion to approve a proposal from Van Sant Landscaping in the amount of \$14,938.00 for work along Memorial Drive. Councilmember Marks seconded the motion, and the motion was carried unanimously.

12. Discussion and possible action to approve an extension for New Residence Permit 202200649 at 215 Bryn Mawr Circle.

Councilmember Carlton made a motion to approve an 8-month extension for New Residence Permit 202200649 at 215 Bryn Mawr

## Circle. Councilmember Knox seconded the motion, and the motion was carried unanimously.

13. Discussion and possible action to approve an extension for New Residence Permit 202200610 at 720 Kuhlman Road.

Councilmember Marks made a motion to approve a 6-month extension for New Residence Permit 202200610 at 720 Kuhlman Road. Councilmember Knox seconded the motion, and the motion was carried unanimously.

H. <u>EXECUTIVE SESSION</u> It is anticipated that all, or a portion of the discussion of the following items, if any, will be conducted in closed executive session under authority of the Texas Open Meetings Act. However, no action will be taken on these items until the City Council reconvenes in open session.

# At 7:17 p.m. the mayor announced that the city council was recessing into closed executive session under sections 551.071 of the Texas Open Meetings Act to deliberate on the following item.

- Texas Government Code, Section 551.071: Consultation with Attorney. The governmental body will conduct a private consultation with its attorney when the governmental body seeks the advice of its attorney about: pending or contemplated litigation; or a settlement offer; or on a matter in which the duty of the attorney to the governmental body under the Texas Disciplinary Rules of Professional Conduct of the State Bar of Texas clearly conflicts with Chapter 551 of the Texas Government Code.
  - retirement agreement
- I. <u>RECONVENE</u> into Open Session and consider action, if any, on items discussed in Executive Session

Council reconvened into open session at 7:35 p.m.

14. Discussion and possible action to approve a retirement agreement.

Councilmember Marks made a motion to approve a retirement agreement. Councilmember Cowell seconded the motion, and the motion was carried unanimously.

J. <u>ADJOURNMENT</u>

At 7:36 p.m., Councilmember Marks made a motion to adjourn. Councilmember Knox seconded the motion, and the motion was carried unanimously. The meeting was adjourned at 7:36 p.m. These minutes were approved on the \_\_\_\_\_ day of July 2024.

Jim Pappas, Mayor

ATTEST:

Tom Fullen, City Administrator Acting City Secretary

#### CITY OF HUNTERS CREEK VILLAGE, TEXAS MINUTES OF THE SPECIAL CITY COUNCIL MEETING June 25, 2024

The City Council of the City of Hunters Creek Village, Texas held a special meeting on Tuesday, June 25, 2024, #1 Hunters Creek Place, Hunters Creek Village, Texas. Members of the public were invited to attend the meeting in person.

Present:	Mayor:	Jim Pappas
	Councilmembers:	Stuart Marks Fidel Sapien [via videoconference] Linda Knox Chip Cowell
	City Administrator: City Engineer: Accounting Clerk:	Tom Fullen Steve Byington Monica Garcia

## With a quorum of the Council Members present, Mayor Jim Pappas called the meeting to order at 4:07 p.m.

**WORKSHOP.** A budget planning workshop was held to discuss the following items relating to the preparation of the 2025 proposed budget: (1) Administration budget, including maintenance and operations, personnel, professional services, public works, and municipal court; (2) Public Safety budget, including Village Fire Department and Memorial Villages Police Department budgets; (3) Capital Improvement and Street Maintenance program budget, including identifying priority of projects and evaluating the budgetary impact; and (4) Anticipated Revenues from property taxes, sales taxes and other sources of funding.

Tom Fullen, City Administrator presented this item. There was discussion but no formal action was taken.

#### **ADJOURNMENT**

At 5:44 p.m., a motion was made and seconded to adjourn. The motion was approved unanimously.

The meeting was adjourned at 5:45 p.m.

These minutes were approved on the \_\_\_\_\_ day of July 2024.

Jim Pappas, Mayor

ATTEST:

Tom Fullen, City Administrator Acting City Secretary



## **Check Report**

By Check Number Date Range: 06/01/2024 - 06/30/2024

Vendor Number	Vendor Name	Payment Date	Payment Type	Discount Amount	Payment Amount	Number
Bank Code: AP DISB AL	LEGIANCE-AP POOLED ALLEGIANCE DISBURSEM	ENT				
0105	VILLAGE FIRE DEPARTMENT	06/15/2024	EFT	0.00	49.32	110
0458	A T & T Phone	06/01/2024	Regular	0.00	1,708.02	34681
000774	ADAM VOYLES	06/01/2024	Regular	0.00	300.00	34682
0647	AFLAC WORLDWIDE HEADQUARTERS	06/01/2024	Regular	0.00	559.98	34683
000860	AMERICAN NRG SERVICES	06/01/2024	Regular	0.00	229.99	34684
0669	C & D JANITOR SERVICE INC	06/01/2024	Regular	0.00	835.65	34685
0010	CENTERPOINT ENERGY	06/01/2024	Regular	0.00	34.24	34686
000930	Elevated Concrete Solutions LLC	06/01/2024	Regular	0.00	1,190.00	34687
000796	ENGIE RESOURCES	06/01/2024	Regular	0.00	11,154.60	34688
0576	HARRIS COMPUTER SYSTEMS	06/01/2024	Regular	0.00	974.16	34689
000754	JESSICA PIERCE	06/01/2024	Regular	0.00	5.42	34690
0641	MARK E EASLEY	06/01/2024	Regular	0.00	300.00	34691
0053	MEMORIAL VILLAGES WATER AUTHORITY	06/01/2024	Regular	0.00	6,180.97	34692
0420	PREMIER TREE SERVICE	06/01/2024	Regular	0.00	4,500.00	34693
000815	SAFEbuilt, LLC Lockbox#88135	06/01/2024	Regular	0.00	4,920.00	34694
0107	VILLAGES MUTUAL INSURANCE COOPERATIVE	06/01/2024	Regular	0.00	9,627.24	34695
000856	CAMERON BUILDERS INC	06/13/2024	Regular	0.00	10,900.00	34696
000876	CINTAS CORPORATION	06/15/2024	Regular	0.00	225.36	34697
0150	GARY B MADDOX	06/15/2024	Regular	0.00	500.00	34698
000790	GOODCHILD BUILDERS INC	06/15/2024	Regular	0.00	2,695.00	34699
0537	GREEN FOR LIFE	06/15/2024	Regular	0.00	42,769.42	34700
0028	HARRIS CENTRAL APPRAISAL DISTRICT	06/15/2024	Regular	0.00	15,661.00	34701
0034	HOME SECURITY SYSTEMS INC	06/15/2024	Regular	0.00	305.85	34702
000941	Keep2MovingConstruction	06/15/2024	Regular	0.00	2,900.00	34703
000716	KIRWIN LAW FIRM PLLC	06/15/2024	Regular	0.00	3,847.50	34704
000919	MEMORIAL VILLAGES POLICE DEPT FUEL	06/15/2024	Regular	0.00	756.65	34705
0062	NORTHWEST PEST PATROL	06/15/2024	Regular	0.00	1,605.00	34706
000726	PITNEY BOWES (PURCHASE POWER)	06/15/2024	Regular	0.00	270.99	34707
0420	PREMIER TREE SERVICE	06/15/2024	Regular	0.00	20,150.00	34708
000815	SAFEbuilt, LLC Lockbox#88135	06/15/2024	Regular	0.00	2,960.00	34709
0624	TRANTEX	06/15/2024	Regular	0.00	664.50	34710
000789	VAN SANT LANDSCAPE MANAGEMENT	06/15/2024	Regular	0.00	10,330.00	34711
0362	VERIZON WIRELESS	06/15/2024	Regular	0.00	37.99	34712

#### Bank Code AP DISB ALLEGIANCE Summary

Payment Type	Payable Count	Payment Count	Discount	Payment
Regular Checks	32	32	0.00	159,099.53
Manual Checks	0	0	0.00	0.00
Voided Checks	0	0	0.00	0.00
Bank Drafts	0	0	0.00	0.00
EFT's	1	1	0.00	49.32
	33	33	0.00	159,148.85

#### Check Report

#### Date Range: 06/01/2024 - 06/30/2024

Vendor Number	Vendor Name	Payment Date	Payment Type	Discount Amount	Payment Amount	Number
Bank Code: AP PF ALLE	GIANCE-AP POOLED ALLEGIANCE PUBLIC FUNDS					
0052	MEMORIAL VILLAGES POLICE DEPT - MAIN	06/01/2024	EFT	0.00	-210,475.00	1036
0052	MEMORIAL VILLAGES POLICE DEPT - MAIN	06/01/2024	EFT	0.00	210,475.00	1036
0105	VILLAGE FIRE DEPARTMENT	06/01/2024	EFT	0.00	183,812.59	1037
0105	VILLAGE FIRE DEPARTMENT	06/01/2024	EFT	0.00	-183,812.59	1037
000936	Ozraa Dhanani	06/01/2024	Bank Draft	0.00	1,227.50	DFT0000497
000936	Ozraa Dhanani	06/01/2024	Bank Draft	0.00	-1,227.50	DFT0000497
000908	PREACTIVE IT SOLUTIONS	06/01/2024	Bank Draft	0.00	1,460.00	DFT0000498

#### Bank Code AP PF ALLEGIANCE Summary

Payment Type	Payable Count	Payment Count	Discount	Payment
Regular Checks	0	0	0.00	0.00
Manual Checks	0	0	0.00	0.00
Voided Checks	0	0	0.00	0.00
Bank Drafts	2	3	0.00	1,460.00
EFT's	2	4	0.00	0.00
_	4	7	0.00	1,460.00

## All Bank Codes Check Summary

<b>-</b>	Payable	Payment	<b>.</b>	<b>-</b> .
Payment Type	Count	Count	Discount	Payment
Regular Checks	32	32	0.00	159,099.53
Manual Checks	0	0	0.00	0.00
Voided Checks	0	0	0.00	0.00
Bank Drafts	2	3	0.00	1,460.00
EFT's	3	5	0.00	49.32
	37	40	0.00	160,608.85

## **Fund Summary**

Fund	Name	Period	Amount
999	POOL	6/2024	160,608.85
			160,608.85



AGENDA DATE: AGENDA SUBJECT: July 23, 2024 Discussion and possible action to accept a proposal from Cameron Builders to repair cupola in City Hall damaged during Hurricane Beryl.

EXHIBITS:

Proposal

Following the storm, we promptly contacted TML Insurance to assess the damage to the City Hall cupula where the windows were leaking. Initially, the adjuster did not fully cover the estimated repair costs. However, after further review, TML has approved the general contractor proposal amount from Cameron Builders for the total repairs.

The approved replacement cost for the repairs amounts to \$23,823.75. TML has already issued a payment of \$22,823.75, which represents the total approved amount minus our \$1,000 deductible.

CAMERON BUILDERS, INC. 1341 CEDAR POST HOUSTON, TEXAS 77055 281-413-5064 TACLB - 16323C RMP-39163 MRFSS ENDORSEMENT ME-328192 TEC-30771

City of Hunters Creek 1 Hunters Creek Houston, Texas 77024 C/O Tom Fullen

#### PROPOSAL

Work to be Performed:

Cupola

Demo all siding from exterior. Removing glass from built in windows. Removing any damaged plywood sheathing. Remove damaged window frames, sills and stops. Rebuild jambs sills and stops from KDAT treated pine. Replace plywood sheathing as needed. Reinstall glass and stops. Apply window flashing totally around window. Apply moisture barrier prior to installing new hardy siding and corner trim. Paint exterior of cupola with 1 coat of primer and 2 coats of acrylic latex paint. Remove damaged drywall from interior of cupola. Remove previously wet insulation. Install new R-19 insulation. Install new drywall, tape float and finish to level 5. Prime new drywall. Paint with 2 coats of eggshell latex paint. Prepare and paint wood moldings in cupola. Clean and remove debris. Scaffolding for work on interior cupola with floor protection. Scaffolding for exterior work with fall protection. Tarp for temporary rain protection. High lift for drywall interior work.

Total cost for labor and material	\$18,833.00
OH 10%	1,883.30
Total	\$20,716.30
Profit 15%	3,107.45
Total	\$23,823.75

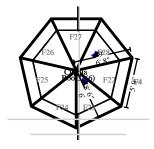
Thank You!

Regulated by the Texas Department of Licensing and Regulation P. O. Box 12157 Austin, Texas 78711 1-800-803-9202, 512-463-6599 www.license.state.tx.us/complaints

Insured: Hunters Creek Village Home: (71	713) 465-2150
Property: 1 Hunters Creek Pl	
Houston, TX 77024	
Home: 1 Hunters Creek Pl	
Houston, TX 77024	
Claim Rep.: TML Risk Pool Business: (51	512) 491-2300
Company: TML Risk Pool	
Business: 1821 Rutherford Lane, First Floor	
Austin, TX 78714-9194	
Estimator: Jason Strong Business: (80	800) 330-2524
	nfo@burtonclaimservice.
Fort Lauderdale, FL 33309	
Port Lauderdale, I'L 55509	
Claim Number: PR220419Policy Number: 6627Type of Lot	Loss: Hurricane
Date Contacted: 7/12/2024 6:04 PM	
Date of Loss: 7/8/2024 12:00 AM Date Received: 7/12/2024 2:21 PM	
Date Inspected:         7/16/2024 6:34 PM         Date Entered:         7/12/2024 2:23 PM	
Price List: TXHO8X_JUL24	
Restoration/Service/Remodel	
Estimate: HUNTERS_CREEK_VILLA1	

#### HUNTERS\_CREEK\_VILLA1

#### Main Level



Cupola

171.62 Surface Area40.45 Total Perimeter Length62.75 Total Hip Length

1.72 Number of Squares

DESCRIPTION	QUANTITY	UNIT PRICE	TAX	RCV	DEPREC.	ACV
Window removal for siding and framing repairs.						
1. Wood window unit - Detach & reset	7.00 EA	159.03	0.00	1,113.21	(0.00)	1,113.21
2. Add on for tempered glass - per pane	84.00 SF	5.12	0.00	430.08	(71.68)	358.40
3. R&R Window trim set (casing & stop)	84.00 LF	7.56	0.00	635.04	(9.21)	625.83
4. Seal (1 coat) & paint (1 coat) trim	84.00 LF	1.71	0.00	143.64	(3.92)	139.72
5. Caulking - silicone	84.00 LF	3.14	0.00	263.76	(13.86)	249.90
Siding repairs						
6. R&R Siding - plywood - fir face	399.92 SF	4.19	0.00	1,675.67	(37.79)	1,637.88
7. Seal & paint wood siding	399.92 SF	2.17	0.00	867.83	(69.32)	798.51
8. R&R Flashing, 14" wide - copper	40.45 LF	14.95	0.00	604.73	(15.30)	589.43
Framing repair behind siding						
9. 2" x 4" x 8' #2 & better Fir / Larch (material only)	31.00 EA	4.11	0.00	127.41	(4.25)	123.16
10. 2" x 4" x 92 5/8" pre-cut stud (for 8' wall, mat only)	34.00 EA	3.98	0.00	135.32	(4.51)	130.81
11. R&R Sheathing - OSB - 1/2"	483.92 SF	2.53	0.00	1,224.32	(11.45)	1,212.87
12. Labor to frame 2" x 4" non-bearing wall - 16" oc*	241.96 SF	2.12	0.00	512.96	(0.00)	512.96
13. General Laborer - per hour	8.00 HR	48.49	0.00	387.92	(0.00)	387.92
Additional labor to brace and secure entire cupola structu	re for repairs.					
Totals: Cupola			0.00	8,121.89	241.29	7,880.60
Total: Main Level			0.00	8,121.89	241.29	7,880.60

Level 2

7/16/2024



Start	2413 3	38 SF Walls			425 86 SF		eight: Tray	
		24 SF Walls &	Cailing	425.86 SF Ceiling 381.27 SF Floor				
5' 7" <b>4 1 9</b> 11" <b>1 5</b>		36 SY Floorin	•			Floor Perimet	or	
		73 LF Ceil. Pe	-		110.05 LI	FIOOI Fermiet		
	105.7		inneter					
Missing Wall - Goes to Ceiling	4'	X 14'		Opens in	to Exterior			
Missing Wall - Goes to Ceiling	4'	X 14'		Opens in	to Exterior			
Missing Wall - Goes to Floor	5'	1'' X 8'		Opens in	to Exterior			
Missing Wall - Goes to Ceiling	4'	X 14'		Opens in	to Exterior			
Missing Wall - Goes to Ceiling	4'	X 14'		_	to Exterior			
DESCRIPTION		QUANTITY	UNIT PRICE	TAX	RCV	DEPREC.	ACV	
Repairs to entry area and up inside of cupola.								
CEILING REPAIRS								
14. R&R Blown-in cellulose insulation - 8" dep	th - R30	320.00 SF	2.15	0.00	688.00	(12.00)	676.00	
15. R&R 5/8" drywall - hung, taped, ready for te	exture	320.00 SF	3.59	0.00	1,148.80	(7.36)	1,141.44	
16. Seal the surface area w/latex based stain blo one coat	cker -	320.00 SF	0.71	0.00	227.20	(8.53)	218.67	
17. Texture drywall - smooth / skim coat		425.86 SF	1.99	0.00	847.46	(1.56)	845.90	
18. Paint the ceiling - two coats		425.86 SF	1.14	0.00	485.48	(36.91)	448.57	
WET WALL REPAIR								
19. R&R Batt insulation - 6" - R19 - unfaced ba	tt	100.00 SF	1.59	0.00	159.00	(2.57)	156.43	
Top inside of cupola area.								
20. R&R 1/2" drywall - hung, taped, ready for the	exture	192.00 SF	3.45	0.00	662.40	(3.97)	658.43	
21. Seal the surface area w/latex based stain blo one coat	cker -	192.00 SF	0.71	0.00	136.32	(5.12)	131.20	
22. Texture drywall - smooth / skim coat		220.80 SF	1.99	0.00	439.39	(0.81)	438.58	
23. Paint the surface area - two coats		220.80 SF	1.14	0.00	251.71	(19.14)	232.57	
24. Paint part of the walls - one coat		2,192.58 SF	0.77	0.00	1,688.29	(102.32)	1,585.97	
25. Additional cost for high wall or ceiling - over 20'	er 14' to	2,839.24 SF	1.31	0.00	3,719.40	(0.00)	3,719.40	
26. Floor protection - self-adhesive plastic film		381.27 SF	0.74	0.00	282.14	(17.79)	264.35	
27. Mask and prep for paint - plastic, paper, tape	105.73 LF	1.63	0.00	172.34	(9.52)	162.82		
28. Final cleaning - construction - Residential		381.27 SF	0.33	0.00	125.82	(0.00)	125.82	
29. Contents - move out then reset		1.00 EA	71.16	0.00	71.16	(0.00)	71.16	
30. Chandelier - crystal or oversized - Detach &	reset	1.00 EA	555.76	0.00	555.76	(0.00)	555.76	
Totals: Entry				0.00	11,660.67	227.60	11,433.07	
Total: Level 2				0.00	11,660.67	227.60	11,433.07	

**Debris Removal** 

DESCRIPTION	QUANTITY UNIT PRICE	TAX	RCV	DEPREC.	ACV
HUNTERS_CREEK_VILLA1			7	/16/2024	Page: 3

#### **CONTINUED - Debris Removal**

DESCRIPTION	QU	ANTITY	UNIT PRICE	TAX	RCV	DEPREC.	ACV
31. Tandem axle dump trailer - per load - including dump fees		1.00 EA	247.03	0.00	247.03	(0.00)	247.03
Totals: Debris Removal				0.00	247.03	0.00	247.03
Labor Minimums Applied							
DESCRIPTION	QU	ANTITY	UNIT PRICE	TAX	RCV	DEPREC.	ACV
32. Roofing labor minimum*		1.00 EA	411.54	0.00	411.54	(0.00)	411.54
33. Cleaning labor minimum*		1.00 EA	5.23	0.00	5.23	(0.00)	5.23
Totals: Labor Minimums Applied				0.00	416.77	0.00	416.77
Line Item Totals: HUNTERS_CREEK_VILLA1				0.00	20,446.36	468.89	19,977.47
Grand Total Areas:	105.00			2.020			
2,413.38 SF Walls 381.27 SF Floor		SF Ceili SY Floo	•		5.65 LF Floo	lls and Ceiling	
0.00 SF Long Wall		SF Shor	0		5.73 LF Cei		
381.27 Floor Area	422.36	Total A	tal Area 2,413.38 Interior Wall Area			Wall Area	
2,980.51 Exterior Wall Area	124.85 Exterior Perimeter of Walls						
7,594.18 Surface Area	75.94	Number	of Squares	444	4.45 Total P	erimeter Leng	th
106.93 Total Ridge Length	342.20	Total Hi	ip Length			-	
Coverage	Ite	m Total	l %	A	ACV Total		%
Dwelling		0.00	0.00%		0.00	0.0	0%
Wind driven rain special endorsement		20,446.36			19,977.47		
Total		20,446.36	5 100.00%		19,977.47	100.0	0%

7/16/2024



## Summary for ID 1 - Wind Driven Rain Special Endorsement

Line Item Total	20,446.36
Replacement Cost Value Less Depreciation	<b>\$20,446.36</b> (468.89)
Actual Cash Value Less Deductible	<b>\$19,977.47</b> (1,000.00)
Net Claim	\$18,977.47
Total Recoverable Depreciation	468.89
Net Claim if Depreciation is Recovered	\$19,446.36

Jason Strong

#### HUNTERS\_CREEK\_VILLA1

7/16/2024



#### **Recap of Taxes**

	Material Sales Tax (0%)	Cleaning Mtl Tax (0%)	Cleaning Sales Tax (0%)	Manuf. Home Tax (0%)	Storage Rental Tax (0%)	Total Tax (0%)
Line	Items					
	0.00	0.00	0.00	0.00	0.00	0.00
Tota	l					
	0.00	0.00	0.00	0.00	0.00	0.00

HUNTERS\_CREEK\_VILLA1

7/16/2024



## **Recap by Room**

#### Estimate: HUNTERS\_CREEK\_VILLA1

Area: 1	Main Level			
	Cupola		8,121.89	39.72%
	Coverage: Wind driven rain special endorsement	100.00% =	8,121.89	
	Area Subtotal: Main Level	-	8,121.89	39.72%
	Coverage: Wind driven rain special endorsement	100.00% =	8,121.89	
Area:	Level 2			
	Entry		11,660.67	57.03%
	Coverage: Wind driven rain special endorsement	100.00% =	11,660.67	
_	Area Subtotal: Level 2	-	11,660.67	57.03%
	Coverage: Wind driven rain special endorsement	100.00% =	11,660.67	
	Debris Removal		247.03	1.21%
	Coverage: Wind driven rain special endorsement	100.00% =	247.03	
	Labor Minimums Applied		416.77	2.04%
	Coverage: Wind driven rain special endorsement	100.00% =	416.77	
Subtot	al of Areas		20,446.36	100.00%
	Coverage: Wind driven rain special endorsement	100.00% =	20,446.36	
Total			20,446.36	100.00%

7/16/2024



## **Recap by Category with Depreciation**

Items			RCV	Deprec.	ACV
CLEANING			131.05		131.05
Coverage: Wind driven rain special endorsement	@	100.00% =	131.05		
CONTENT MANIPULATION			71.16		71.16
Coverage: Wind driven rain special endorsement	@	100.00% =	71.16		
GENERAL DEMOLITION			2,237.53		2,237.53
Coverage: Wind driven rain special endorsement	@	100.00% =	2,237.53		
DRYWALL			5,797.65	13.70	5,783.95
Coverage: Wind driven rain special endorsement	@	100.00% =	5,797.65		
FINISH CARPENTRY / TRIMWORK			578.76	9.21	569.55
Coverage: Wind driven rain special endorsement	@	100.00% =	578.76		
FRAMING & ROUGH CARPENTRY			1,641.91	20.21	1,621.70
Coverage: Wind driven rain special endorsement	@	100.00% =	1,641.91		
INSULATION			485.80	14.57	471.23
Coverage: Wind driven rain special endorsement	@	100.00% =	485.80		
LABOR ONLY			387.92		387.92
Coverage: Wind driven rain special endorsement	@	100.00% =	387.92		
LIGHT FIXTURES			555.76		555.76
Coverage: Wind driven rain special endorsement	@	100.00% =	555.76		
MOISTURE PROTECTION			263.76	13.86	249.90
Coverage: Wind driven rain special endorsement	@	100.00% =	263.76		
PAINTING			4,254.95	272.57	3,982.38
Coverage: Wind driven rain special endorsement	@	100.00% =	4,254.95		
ROOFING			985.12	15.30	969.82
Coverage: Wind driven rain special endorsement	@	100.00% =	985.12		
SIDING			1,511.70	37.79	1,473.91
Coverage: Wind driven rain special endorsement	@	100.00% =	1,511.70		
WINDOWS - WOOD			1,543.29	71.68	1,471.61
Coverage: Wind driven rain special endorsement	@	100.00% =	1,543.29		
Subtotal			20,446.36	468.89	19,977.47

7/16/2024





AGENDA DATE: AGENDA SUBJECT: July 23, 2024 Discussion and possible action to approve an extension for New Residence Permit 202100314 at 2 Bridlewood Ct.

**EXHIBITS**:

Permit

Permit Expired: May 13, 2023

The council granted an extension.

Extended to August 13, 2024.



No. 202100314

## **New Residence**

City of Hunters Creek Village #1 Hunters Creek Place Hunters Creek Village, Texas 77024 Phone: 713-465-2150 Fax: 713-465-8357

## WORK HOURS

Monday - Friday 8:00am - 7:00pm Saturday 9:00am - 6:00pm NO WORK SUNDAY or HOLIDAYS

#### In case of emergency call - 713-465-2150

The application herby certifies that all provisions of the building laws, codes, and ordinances will be complied with in any Construction, alteration, remodel, or repair, specified on the plot plan, and detialed construction drawings.

JOB ADDRESS: 2 Bridlewood Ct

CONTRACTOR: Abercrombie Custom Homes, LP

Valuation of Work: 250000.00

Describe Work: NEW RESIDENCE - Construction of New Residence [Expires August 13, 2024]

Total Fees: 18544.40

Provide Contractor's Phone Number; <u>713 680 2424</u> then, MARK THE INSPECTION below with the date you are wanting & email (inspections@cityofhunterscreek.com), fax or walk-in by 2:00PM, the day before the desired inspection date

S	InspType	R	F	Status	ReqDate	InspDate	Inspld	InspDist
1	FD-Piers			Pass	6/3/2021	6/3/2021	BBG	
1	Foundation			Pass	7/14/2021	7/16/2021	BBG	
2	Frame R			NC	1/30/2023	1/30/2023	BBG	
2	Frame R	Y		Pass	2/1/2023	2/2/2023	BBG	
2	H-Strap			Pass	10/8/2021	10/8/2021	BBG	
2	Insulation						-	
4	Bld-Final		Υ				_	

This permit becomes null and void if work of construction authorized in not commenced within 6 months, or if construction or work is suspended or abandoned for a period of 6 months at any time after work is commenced. This permit is valid for two years.

I hereby certify that i have read and examined the application and know the same to be true and correct. All provisions of Law and Ordinances governing this type of work will be compiled with whether specified herein of not. The granting of a permit deos not presume to give authority to violate or cancel the provisions of any other state of local law regulating construction or the performance of construction.

Approved		July 16, 2024	July 16, 202	6, 2024	
	Permit Officer	Date	Signature of contractor/authorized agent/owner	Date	

CITY COPY



AGENDA DATE: AGENDA SUBJECT: July 23, 2024 Discussion and possible action to approve an extension for New Residence Permit 202200815 at 1107 River Glyn Dr.

**EXHIBITS**:

Permit

Permit Expires: August 25, 2024



No. 202200815

## **New Residence**

City of Hunters Creek Village #1 Hunters Creek Place Hunters Creek Village, Texas 77024 Phone: 713-465-2150 Fax: 713-465-8357

## WORK HOURS

Monday - Friday 8:00am - 7:00pm Saturday 9:00am - 6:00pm NO WORK SUNDAY or HOLIDAYS

#### In case of emergency call - 713-465-2150

The application herby certifies that all provisions of the building laws, codes, and ordinances will be complied with in any Construction, alteration, remodel, or repair, specified on the plot plan, and detialed construction drawings.

JOB ADDRESS: 1107 River Glyn Dr

CONTRACTOR:LY Custom Homes

Valuation of Work: 200000.00

Describe Work: NEW RESIDENCE - Single Family Residence [10,692 sqft]

Total Fees: 12830.40

Provide Contractor's Phone Number; <u>972 965 7738</u> then, MARK THE INSPECTION below with the date you are wanting & email (inspections@cityofhunterscreek.com), fax or walk-in by 2:00PM, the day before the desired inspection date

pec	tions							
S	InspType	R	F	Status	ReqDate	InspDate	Inspld	InspDist
1	FD-Piers			NC	9/23/2022	9/23/2022	BBG	
1	FD-Piers	Y		Pass	9/26/2022	9/26/2022	henry	
1	Foundation			Pass	10/11/2022	10/11/2022	BBG	
2	H-Strap			Pass	12/27/2022	12/28/2022	BBG	
3	Frame			Pass	9/6/2023	9/6/2023	BBG	
4	Insulation			Pass	9/8/2023	9/8/2023	henry	
5	Bld-Final							

This permit becomes null and void if work of construction authorized in not commenced within 6 months, or if construction or work is suspended or abandoned for a period of 6 months at any time after work is commenced. This permit is valid for two years.

I hereby certify that i have read and examined the application and know the same to be true and correct. All provisions of Law and Ordinances governing this type of work will be compiled with whether specified herein of not. The granting of a permit deos not presume to give authority to violate or cancel the provisions of any other state of local law regulating construction or the performance of construction.

Approved		July 19, 2024	July 19, 2024		
	Permit Officer	Date	Signature of contractor/authorized agent/owner	Date	

CITY COPY



AGENDA DATE: AGENDA SUBJECT: July 23, 2024 Discussion and possible action to call a public hearing, to be held on August 27, 2024, on the City's proposed 2025 fiscal year budget.

**EXHIBITS:** 



AGENDA DATE: AGENDA SUBJECT: July 23, 2024 Discussion and possible action to call a public hearing, to be held on September 24, 2024, on the City's proposed 2024 Tax Rate.

**EXHIBITS:** 



AGENDA DATE: AGENDA SUBJECT: July 23, 2024 Discussion and possible action to direct Planning and Zoning Commission to review and make recommendations on a request to amend the zoning rules for solar energy devices.

#### EXHIBITS:

Several villages within our jurisdiction have already implemented regulations concerning solar energy devices, which are currently outlined in the City's Zoning Ordinance. Additionally, state law (see attached synopsis) empowers the City to regulate solar energy devices akin to how property owners' associations do (attached for reference).

The City Attorney is presently drafting an Ordinance specifically designed to regulate solar energy devices. This draft will be forwarded to the Planning & Zoning Commission for their review and consideration.

- 1. **Review and Feedback:** Upon receipt of the draft Ordinance, the Planning & Zoning Commission is requested to thoroughly review its contents and provide any necessary feedback or suggested amendments.
- 2. **Public Consultation:** The Commission will facilitate a public consultation process to gather input from stakeholders, including residents, property owners, and relevant individuals.
- 3. **Finalization and Approval:** After incorporating feedback from both the Commission and the public, the final version of the Ordinance will be prepared for approval and/or modification by the City Council.

The draft Ordinance, once reviewed and refined by the Planning & Zoning Commission, will serve as a comprehensive framework to guide the installation and use of solar energy devices following both local needs and state regulations.

Attachments:

- 1. Synopsis of State Law on Regulation of Solar Panels
- 2. Guidelines for Property Owners Associations on Solar Panel Regulations

 State law: S.B. 398 (Menéndez/Deshotel) - Distributed Renewal Generation Resources: this bill, among other things:

1. preempts a city from prohibiting or restricting the installation of a solar energy device by a residential or small commercial customer except to the extent: (a) a property owner's association may prohibit the installation; or (b) the interconnection guidelines and interconnection agreement of a municipally owned utility serving the customer's service area, the rules of the Public Utility Commission of Texas, or the protocols of an independent organization, limit the installation of s

#### 2. How a property owner's association may regulate:

(d) A property owners' association may include or enforce a provision in a dedicatory instrument that prohibits a solar energy device that:

- (1) as adjudicated by a court:
  - (A) threatens the public health or safety; or
  - (B) violates a law;

(2) is located on property owned or maintained by the property owners' association;

(3) is located on property owned in common by the members of the property owners' association;

(4) is located in an area on the property owner's property other than:

